

THIS REPORT CONTAINS ASSESSMENTS OF COMMODITY AND TRADE ISSUES MADE BY USDA STAFF AND NOT NECESSARILY STATEMENTS OF OFFICIAL U.S. GOVERNMENT POLICY

Required Report - public distribution

Date: 11/21/2016 **GAIN Report Number:** MY6011

Malaysia

Retail Foods

Annual 2016

Approved By: Joani Dong Prepared By: Abdul Ghani Wahab

Report Highlights:

Malaysia's retail sector is forecast to grow at 3 percent due to cautious consumer spending, increased subsidy rationalization and introduction of a new goods and services tax. U.S. fresh fruit, fresh and frozen potatoes, dairy products, snack foods (including nuts), prepared grocery products, and pet food have good prospects.

Post: Kuala Lumpur

Table of Contents

1.	Malaysia in profile	3
2.	Food retail market summary	
2.1	Malaysia's food retail sector in overview	5
2.2	Advantages and challenges for US exporters	
3.	Road map for market entry	9
3.1	Supermarket, hypermarket and department stores	9
3.2	Convenience stores and petrol station stores	
3.3	Traditional stores including provision, grocery and sundry shops	
4.	Competition in the sector	14
5.	Best products prospects	20

Executive Summary:

1. Malaysia in profile

Malaysia is one of the more affluent nations in Asia with a GDP per-capita of US\$10,000 in 2015. The economy is mixed comprising of strong agricultural, services and manufacturing industries. The economy grew 5 percent in 2015, higher than expected due to strong domestic demand. Moderate growth of 4-4.6 percent continues in 2016 despite the uncertainty globally, fiscal consolidation and cheaper oil prices. The economy is expected to expand 4.6 percent in 2016.

Malaysia has a multi-racial population of 31.4 million, all of whom are multi-lingual, speaking at least two languages fluently, including English which is widely used for business. Malaysia has a young population with almost 70 percent in the 15-64 year age range. Some 97 percent of the working population continues to be gainfully employed. About half of the population is in the middle to high income group with growing purchasing power. Lifestyles are becoming more sophisticated and modern, leading to increasing consumption of imported food and beverages from western countries. Today, Malaysia provides a significant pool of active consumers who continue to change eating habits, leading to increased consumption of imported food and beverages.

2. Food retail market summary

Malaysia has a large and growing food retail market supplied by local and imported products. Total retail sales of food and beverages total US\$16 billion. The Retail Group Malaysia is predicting an overall growth of 3.1 percent this year, the slowest in five years. Retailers face higher cost of doing business with the depreciation of Malaysian Ringgit and government increased subsidy rationalization. Consumers are also cautious about spending with the introduction of a new goods and services tax (GST) of 6 percent in April 2015.

Reduced spending power due to the introduction of GST saw the scaling down of festive promotions. Most retail outlets have gone from a month to only two weeks before major holidays.

The Table below provides an overview of the size of the import market for food and beverage products over the five years to 2015.

Imports of Food and Beverage Products (US\$ million)						
	2011	2012	2013	2014	2015	
Meat & meat preparations	661	713	805	889	863	
Fish & fish Preparations	862	906	889	960	779	
Dairy products, eggs & honey	817	842	1,012	1,169	872	
Edible vegetables	737	709	824	760	891	
Edible fruits & nuts	364	415	505	527	629	
Coffee, tea, mate & spices	475	437	468	553	494	
Processed meat, fish & seafood	98	129	140	135	145	
Sugar & sugar preparations	1,095	1,175	1,074	1,138	838	
Processed cocoa products	1,300	1,167	1,086	1,314	1,081	
Processed cereal products	612	660	724	789	750	
Processed vegetables and fruits	267	293	320	313	341	
Miscellaneous processed foods	732	868	940	943	914	

Beverages	586	685	778	718	685	
Total	8,606	8,999	9,565	10,208	9,282	
Sources: Global Trade Atlas (GTA)						

Malaysia imported \$9.3 billion of food and beverage products in 2015, a decrease of 9% from the previous year. Imports of food products will likely grow moderately for the next two years.

Malaysia has a significant and growing food manufacturing industry. According to the Malaysian Investment Development Authority (MIDA), Malaysia exported food products worth RM20 billion (USD5.5 billion) to more than 200 countries, of which, processed food contributed about RM13 billion (USD3.6 billion). The industry is involved in the manufacture of alcoholic and non-alcoholic beverages, dairy products, cooking oil, coffee and tea, cereal-based foods, spices and spice mixes, sauces and condiments, processed fish and meat products, chocolate and snacks, baked products and other cooked food preparations, including frozen foods.

The halal factor



With a Muslim population of 60 percent, the demand for *halal* foods by Malaysian consumers has increased over the years. Foreign meat (except pork) and poultry plants intending to export to Malaysia must be accredited by the Malaysian Department of Veterinary Services and the Department of Islamic Development for halal purposes. The Malaysian halal standards are perceived as stricter than those of other Islamic countries. Hence, opportunities to increase exports of meat (except pork) and poultry hinge on halal approval.

Halal certified U.S. turkey (Source: FAS Kuala Lumpur)

In recent years, the expectation of *halal* standard in food products have extended from meat and meat products to nonmeat-based products such snacks, confectionery, dairy, bakery, etc. The Malaysian government and many companies are marketing the *halal* standards as a new benchmark for quality, hygiene and safety. Food products and ingredients that have *halal*

certificates are perceived to have added marketing value in Malaysia. Hence, most retailers, foodservice operators and food manufacturers are inclined to ask for *halal* certificates for non-meat based food products and ingredients.

Under the newly amended Trade Description Act 2011 for the halal certification and marking for products intended for Muslim consumers, imported food destined for Muslim consumers has to be certified halal by one of the Islamic centers in the States approved by the Malaysian Islamic authority (JAKIM).

(http://www.halal.gov.my/v4/index.php/en/badan-islam/badan-luar-negara-diiktiraf)

2.1 Malaysia's food retail sector in overview

The food retail sector continues to remain fragmented, with 56 percent comprised of small retailers operating in provision shops, grocery stores and other non-air conditioned sundry shops throughout the country.

The bulk of retail food sales are channeled through traditional stores, such as provision stores, grocery stores, specialty food stores and other sundry shops. This sub-sector commands close to 56 percent of total food sales today. Modern stores such as supermarkets, hypermarkets and department stores with supermarkets make up 43% of the nationwide retail food market. Convenience stores are insignificant, with only about 1% share of the nationwide retail food market.

Online retailing is starting to gain traction in Malaysia, with TESCO taking the initiative in 2014 where customers can purchase online have groceries delivered to their doorsteps. Online trading websites like *Lazada*, *11street* and *MilkADeal* also offering non-perishable food products besides usual non-food consumer items.

Malaysia's food retail sector is made up of:

1. Large food retail stores such as supermarkets and hypermarkets

Large food retail stores such as supermarkets, hypermarkets and department stores that also operate supermarkets within the premises are largely located in the major cities, urban centers and larger towns in Malaysia, where most middle to high income consumers reside. Major food retailers usually operate chain stores strategically located to capture their target consumers. The major food retail operators active in this sub-sector include:

- The Cold Storage Group, the largest food retailer in Malaysia in terms of sales as well as number of retail outlets. It operates hypermarkets and supermarkets nationwide under the Giant, Cold Storage and Jason brands. The Giant supermarkets and hypermarkets are known as a home-grown trusted brand. Giant is well-known to local shoppers as the store that offers the best value-for-money products. Giant targets the mass market and is the largest supermarket chain in Malaysia. Cold Storage and Jason target the upper middle to high income shoppers as well as high income expatriates residing in Malaysia. It carries a wide variety of local products as well as imported products, especially products from Europe, USA, Canada, Australia, New Zealand, South Africa and some Latin American countries.
- Tesco Malaysia is one of the largest food retailer in Malaysia in terms of sales. It operates Tesco and Tesco Extra stores in the major cities in Malaysia. Tesco Malaysia is aggressively targeting the mass market with its competitively priced products. It carries mainly locally sourced products as well as a sizeable proportion of imported products, and has the widest selection of price competitive products from the United Kingdom. Tesco is the only retailer in Malaysia that offers grocery on-line shopping covering certain Klang Valley areas. Its own private brands such as Tesco Value, Choice, Finest as well as Light Choice are popular among the consumers.

- AEON Malaysia which operates the Jusco Stores nationwide. Jusco is the largest high end department store chain in Malaysia that also operates a full scale supermarket within its stores. Jusco operates high end stores that target middle to high income shoppers. It carries a wide variety of local premium branded products as well as imported products. It also carries the widest selection of products from Japan. AEON became the second-largest retail group in Malaysia after bought over Carrefour Malaysia in 2012 and renamed it to AEON Big.
- Other popular Malaysian owned premium supermarkets carry a very wide variety of imported food products are Jaya Grocer (the fastest growing local chain) & Hock Choon, Village Grocer, Ampang Grocers, BIG (Bens Independent Grocer) and the latest addition, Sam's Groceria. These outlets target the middle to high income shoppers and more than 50% of their products are imported.

The demand for premium groceries is growing in Klang Valley, and premium supermarkets have an increasing presence with more players and outlets in recent years. These outlets that target the middle to high income locals and expatriates carry more varieties and higher volumes of imported branded products from western countries such as Australia, New Zealand, the USA, Canada, France, Italy, the United Kingdom and other parts of Europe.



U.S. cherries in hot demand (Source: FAS Kuala Lumpur)

Such products would include fresh produce such as chilled beef and lamb, fresh temperate fruits and vegetables, chilled cold water fish such as salmon, frozen vegetables, sausages, delicatessen meats, pastry and pies, dairy products, high end biscuits and cookies, confectionery such as premium/branded chocolates and candies, potato based snacks, canned fruits, canned soups, canned meat, breakfast cereals, pasta, sauces, spices, seasonings, dressings, ready meals (frozen), home bakery ingredients, fruit juices, jams and jellies, peanut butter, non-alcoholic beverages and wines, beer and other alcoholic beverages.

In addition, retailers such as Giant, Cold Storage, Tesco and Aeon carry products under their house/retailer brands which may be priced at 10% or more lower than comparable products, to attract the price conscious customers from the lower to middle income group.

These large retail stores also offer additional services such as in-store "wet markets", bakeries, wine corners, alcoholic beverage corners, and health food corners as well as counter serving ready-to-consume meals and snacks to attract more customers to their stores.

In addition, supermarket operators such as Jaya Grocer, Bangsar Village Grocer and BEN Independent Stores, offer in-store cooking demonstration and in-store dine-in facilities. For the cooking demo, the inhouse supermarket chef prepares dishes available at the supermarket with recipe pamphlets given to customers. The demonstrations usually take place during weekend and certain times of the day. As for the dine-in facility, customers may purchase fresh produce from the supermarket where it is cooked by the supermarket chef and served there. These arrangements have proven to be popular among urban dwellers. Supermarkets offering such facilities had been increasing in numbers.

Other emerging services include on-line internet shopping with home deliveries. All the conveniences offered by these stores have encouraged an increasing number of middle to high income Malaysians to shop for their grocery needs at supermarkets and hypermarkets on an increasingly regular basis. Hypermarkets which are popular with wide range and value for money products continue to proliferate and opening outlets in suburban and second tier cities.

2. Convenience stores and petrol station stores

Convenience stores and petrol station stores are mainly found in the cities, larger towns and along the North-South highway. The majority of these stores are franchise operations with support from their franchisors in the form of advertising support, staff training, financing, bulk purchasing and distribution facilities.

7-Eleven is the largest convenience store chain operating 24-hour stores. 7-Eleven stores are treated like "truck shops" by children, teenagers and young adults who usually shop for magazines, newspapers, candies, chips and other snacks, ice cream or other single-serve food and beverages consumed "on-the-go." Petrol station stores are also used in a similar manner by drivers and their passengers, who are usually in a hurry and would not normally browse in such stores. For that reason, most individual sales made are small in value.

These air-conditioned stores generally carry a smaller range of popular processed and packaged food and beverage products compared to those carried by the supermarkets/hypermarkets. They also carry microwaveable food products which may be heated at the store for immediate consumption. In addition, convenience stores and petrol station stores also serve ready-to-consume food and beverages such as sandwiches, fried rice, fried noodles, *nasi lemak* and other Asian cooked dishes, buns, curry puffs and alike, ready-to drink hot coffee or tea, soft drinks and other beverages. They generally do not carry perishable products such as chilled meat, fish and seafood, fresh fruits and vegetables. Most of the products are in single-serve packaging or in smaller packaging than those carried by the supermarkets/hypermarkets.

However, the retail price is generally higher in convenience stores and petrol station stores than at supermarkets/hypermarkets.

3. Traditional stores including provision, grocery and sundry shops

Traditional stores continue to make up the largest number of food retailers in Malaysia today. They are commonly found in all the cities, towns and villages in Malaysia. They are made up of open-fronted grocery stores in shop houses or in the dry markets. This sub-sector is dominated by small family-run businesses and target the price sensitive consumers as well as those who seek convenience, particularly housewives who prefer to shop daily for a small number of grocery items and other daily essentials. In 2011, under the National Key Economic Areas (NKEAs) identified by the government as a key driver of domestic consumption and to spur economic growth, the government introduced the 'Small Retailers Transformation Program' (TUKAR) to facilitate the modernization of 5,000 traditional sundry shops

nationwide by 2020. This program, however, faced criticism from participants as it lead to higher operation costs due to loan repayment traditional sundry shops needed to incur to modernize their shops, resulting in some of the participants having to close down operations.

These retail stores generally carry local traditional and Asian products and some branded products with a small number of the more popular imported food and beverage products from western countries. Their competitive advantage is in their carrying products ordinarily demanded by local households and retailed at competitive prices.

It should be noted that these non-air conditioned stores are usually operated as specialist stores that carry only *halal* products targeted at the Muslim community, or mainly Chinese products targeted at the Chinese community or mainly Indian products targeted at the Indian community. A number of stores in the cities and larger towns have upgraded to the mini-market concept by trying to compete against major supermarkets/hypermarkets, targeting all the races, offering better shopping ambiance with more organized shelves, wider aisle, brighter and cleaner environment, check-out counters, more varieties of branded products and alike, while still maintaining the friendly neighborly atmosphere.

Advantages	Challenges
Malaysia's economy is still showing positive growth and forecast to continue to grow and the food retail market is also continuing to expand. Most imported food and beverage products attract low import duties and Customs Duties (except for alcoholic drinks). U.S. products and brands are already well-known and well represented in the food retail market. In addition, U.S. products have a high quality reputation. This enables new-to-market U.S. products an easier access into the retail market because the major retailers are more willing to carry U.S. products than products from other lesser known countries. In addition, the Cold Storage Group outlets that target western expatriates as well as the high end retailers such as BIG, Village Grocers, Jaya Grocer already carry large quantities and a relatively wide variety of imported food products from the USA.	 Challenges The Muslim population (around 60 percent of the total population) demands <i>Halal</i> products. U.S. products need to comply with this religious requirement. Malaysia, Australia, New Zealand, France, China, India and other ASEAN countries continue to be strong competitors in the food retail market. Their products compete on quality and price against a number of comparable U.S. products. U.S. products are generally perceived as not as price competitive as similar products from countries such as Australia and New Zealand.
Young Malaysians, including young adults, are increasingly adopting U.S. culture and trends. This is positive for U.S. food products.	New-to-market U.S. products do not necessarily fit local demand on taste and packaging size.
Past marketing efforts by U.S. organizations	Strong local products and brands exist which

2.2 Advantages and challenges for US exporters

have raised the profile of a range of U.S. products in the eyes of consumers and retailers, e.g. fresh temperate fruits, dried fruits, frozen food, etc. Such activities serve to not only increase awareness and consumption of U.S. products but also increase the perception of U.S. products as high quality products.	dominate their markets to the near exclusion of imported products, e.g. fresh vegetables, chicken, soft drinks, mineral water, cordials, beer, chocolates, biscuits and cookies, cereal- based snacks and some dairy products.
A wide variety of foreign products already "fit" into local food culture, e.g. yoghurt, ice cream, potato and cereal based snacks, infant food, temperate fruits and vegetables, soft drinks and other non-alcoholic drinks such as cordials. This trend will continue into the future as more Malaysians modernize their diets.	Certain U.S. products are not readily accepted by many Malaysians and so are ignored, e.g. turkey, snack products, ready-to-consume prepared meals. Some U.S. products do not readily fit into the local food culture. To expand demand for these products, Malaysians need to be educated on how such products should be best consumed, prepared or localized so that these products become entrenched into their diet.

3. Road map for market entry

3.1 Supermarket, hypermarket and department stores

3.1.1 Company profiles

The table below provides information on the major retailers involved in the operation of supermarkets and hypermarkets.

Retailer Name and Outlet Type	Ownership	No. of Outlets	Location	Purchasing Agent Type
Cold Storage/ Giant/Jason/ Mercato	Local company, subsidiary of Dairy Farm International of Hong Kong	21 Cold Storage supermarkets and 131 Giant hypermarkets. Giant is a trusted retail name in Malaysia.	Nation-wide	Direct sourcing preferred with a number of preferred agents used.
Aeon Big	Formerly Car- refour;acquired by Japanese Aeon Co Ltd in Oct. 2012 and renamed Aeon BIG	28 hypermarkets	Major cities	Group sourcing direct from suppliers is preferred.
AEON	Operated by AEON Co (M) Bhd, listed on the stock ex- change. Parent company is AEON	31 department store, with a significantly large super-market section	Major cities	Sources directly from local and overseas suppliers where ever possible for bulk purchases.

	Group, Japan.			Local agents used for smaller orders.
Tesco	Tesco Stores (Malaysia) Sdn Bhd, joint venture be- tween Tesco UK and Sime Darby Bhd.	56 Tesco hypermarkets and Tesco Extra hypermarkets	Major cities	Sources directly from local and overseas suppliers where ever possible for bulk purchases. Local agents used for smaller orders.
Jaya Grocer/Hock Choon	Local family own; Trendcell Sdn. Bhd.	15 upmarket supermarkets; also own Hock Choon Super-market that caters to expatriate communities	Klang Valley (Kuala Lumpur & Selangor)	Sources directly from local and overseas suppliers.
Sam's Groceria	Local parent company -Mydin Mohamed Holdings Bhd.	6 supermarkets	Penang, Klang Valley (Kuala Lumpur & Selangor)	Sources directly from local importers
Village Grocer	Local family own	4 upmarket supermarkets	Klang Valley (Kuala Lumpur & Selangor)	Sources directly from local and overseas suppliers.

3.1.2 Entry strategy

The U.S. exporter should consider the following when selecting major retailers with whom to partner in Malaysia:

- The financial strength of the retailer and its volume of business.
- The level of interest and commitment by the retailer in carrying imported U.S. products.
- The number and location of retail outlets that target western expatriates and middle to high income local consumers residing in urban centers.
- The annual marketing program of the retailer.


The retailer's policy towards:

- New-to-market imported products and brands.
- Premium and basic lines and niche products.
- Volume of sales expected from the U.S. products.
- Promotional support expected from U.S. exporters.
- Retail pricing expected for the U.S. products.
- Listing fees and other costs, if any, imposed on the U.S. exporters.

• Purchasing policy, i.e. whether they purchase directly from overseas suppliers or via local importers/distributors.

In addition, U.S. exporters should consider the following when planning to enter this retail subsector:

- Where the product fits in the retail market, e.g. as a mass market item, high-end niche item, novelty/exotic item, seasonal festive/gift item, targeted at western expatriates, etc.
- Price competitiveness of U.S. products versus comparable brands in the market.
- Packaging size and quality that meets with customers' expectations.
- U.S. products which can be easily/readily registered as *Halal* products.
- U.S. products which can be readily accepted as alternatives/substitutes to competing products.
- U.S. products that can be introduced into local food culture.
- U.S. organic products and health food products that can meet retailer's requirements.
- U.S. products which provide convenience to customers.
- The level of promotion, commitment to brand support and consumer education necessary for successful launch and development of a new-to-market product.
- Ability to meet retailer purchasing requirements and specifications.



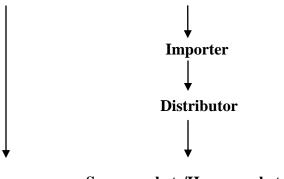


Succulent U.S. beef (left). Assortment of American cheeses (right). (Source: FAS Kuala Lumpur)

3.1.3 Distribution channel

The chart below provides an overview of the distribution channel for imported food and beverage products from U.S. exporters to supermarkets and hypermarkets. It is important to note that the larger retailers prefer buying directly from overseas suppliers where possible to gain better pricing in order to pass cost savings to their customers to remain competitive in the market.

U.S. Exporter



Supermarkets/Hypermarkets

It should be noted that some sub-distributors are also used to distribute products to stores located in suburban areas.

3.2 Convenience stores and petrol station stores

3.2.1 Company profiles

The convenience stores segment is dominated by 7-Eleven, the largest 24-hour convenience store in the country that operates under Berjaya Retail Bhd. In addition, there are some 3,000 twenty-four hour petrol station stores nation-wide operated by the other petroleum companies such as Petronas (Mesra), Shell (Select), Petron (Treats), Caltex (Xpress Point) and BHPetrol (BHPetro Mart). The number of 7-Eleven stores in each Malaysian state gives a good indication of the level of modernization of the retail sector in each state in Malaysia. Today, 60% of 7-Eleven stores are located in the Federal Territory of Kuala Lumpur, the states of Selangor and Johor, which gives a very good indication that these regions hold the largest level of modern consumerism in Malaysia today.

The table below provides information on the major business involved in the operation of convenience stores.

Retailer Name and Outlet Type	Ownership	Sales (US\$ millions)	No. of Outlets	Location	Purchasing Agent Type
7-Eleven	Berjaya	Sales information	1,905	Nation-	Local
Malaysia Sdn.	Retail Bhd.	not released.	outlets of	wide	distributors.
Bhd		Largest	7-Eleven		
		convenience store	stores		
		operator.			

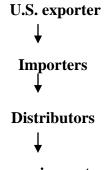
3.2.2 Entry strategy

U.S. exporters should view this as a secondary target providing incremental business, rather than as a main target. They should consider developing distribution reach into this sub-sector through their appointed distributors that service 7-Eleven and the petrol station stores. The new-to-market U.S. exporters should consider the following matters when planning to enter the sub-sector:

- U.S. products (*halal* certified) which are also targeted to the hypermarkets/supermarkets but are packaged in single-serve or smaller sizes.
- U.S. products which target children, young adults and convenience seekers.
- Price competitiveness of the U.S. products versus competing local brands carried by stores operating in this sub-sector.

3.2.3 Distribution channel

The distribution channel for the convenience stores and petrol station stores is similar to that existing for the supermarkets. An example of the distribution channel to convenience store is shown below.



Convenience stores

3.3 Traditional stores including provision, grocery and sundry shops

This sub-sector has remained highly fragmented. Although a large number of establishments have remained in business for many years, this sub-sector is also characterized by operators that enter and exit the sub-sector frequently. Because of the nature of this sub-sector, no single establishment dominates. This sub-sector has remained important in the Malaysia market place as these businesses continue to satisfy the needs of the mass market as they provide easy access to traditional products which are now fast disappearing from the modern market place due to lack of branding, modern packaging and preference for such traditional products.

3.3.1 Entry strategy

U.S. exporters should treat this sub-sector as a very low priority retail sector to target largely due to the types of products retailed by such establishments. U.S. exporters that wish to enter this sub-sector should supply highly price competitive products that:

- Can easily fit into the local food culture
- Can be accepted as alternatives to Asian products and brands.

New-to-market U.S. exporters should also carefully select major local distributors that have wide and deep distribution capabilities which reach into this sub-sector.

3.3.2 Distribution channel

Traditional stores source their imported food and beverage products through local importers, wholesalers, distributors or sub-distributors. This sub-sector is well-served by the larger and more developed distributors with an established and complicated sub-distributor network because a large number of these stores are located throughout the width and depth of the country, many demanding small and irregular volumes of products.

4. Competition in the sector

The Table below summarizes the major supply sources for each product covered under this study, the strengths of the key supply sources and the advantages and disadvantages of local companies.

Product (2015)	Major supply sources	Strengths of key supply countries	Advantages and disadvantages of local companies
Beef (fresh, chilled or frozen) Import: 169,192 tons US\$ 554 million (CIF value)	1. India - 76% 2. Australia – 15% 3. New Zealand – 6%	Halal certification approved by Malaysian religious authority. India competes on price and dominates the supply; demanded largely by the low end mass market food service segment.	There is insufficient supply of local beef.
		Australia dominates the fresh/chilled segment in the high end food service sector with its <i>halal</i> beef.	
Chicken Cuts, frozen	1. China - 68% 2. Thailand	Halal certification approved by Malaysian religious authority.	Malaysia is a major producer of Halal chicken and an exporter of poultry meat.
Import: 42,024 tons	– 26% 3. Netherland –	The import market targets mainly the food service and food processing sectors.	Local chicken is very price competitive. Local consumers still prefer fresh or chilled
US\$ 89 Million (CIF value)	4% 4. Denmark – 2%		chicken to frozen chicken. There is an import restriction on chicken.
Whole turkey, frozen	1. U.S.A. –	One U.S. turkey plant was certified 'halal' by the	Turkey is largely demanded by the high end food service

Import: 115 tons US\$ 0.4 million (CIF value)	72% 2. Brazil – 19% 3. Australia – 5%	Malaysian government.	sector and by some western expatriates residing in Malaysia, for the festive holidays. There is no commercial supply of local turkey.
Dairy Import: 380,224 tons US\$ 1.0 billion (CIF value)	1. New Zealand - 47% 2. Australia – 13% 3. U.S.A. – 10%	New Zealand leads in milk powder, butter and is the second largest supplier of cheese and have long established relationship with importers. Australia leads in liquid milk, yoghurt and cheese and is the second largest supplier of butter. The USA leads in whey, is the second largest supplier of milk powder, yoghurt and the third largest supplier of cheese.	Local companies are very strong in liquid milk, sweetened condensed milk, canned milk powders, yogurt and cultured milk drinks. They are all very strong companies with dominant shares within their market segments.
Breakfast cereals Import: 9,322 tons US\$ 24.9 million (CIF value)	1. Philippines - 38% 2. Thailand - 13% 3. China - 11% 4. USA - 8%	Branded market dominated by Nestlé, Kellogg's and Quaker. Nestlé is supplied mainly from the Philippines and Thailand, targeting the mass market. Post, Quaker, Nature's Path and Sweet Home Farm are from the USA, targeting the niche high end market.	Nestle (Nestum) and Quaker (Quaker Oatmeal) are locally packed from imported ingredients.
Infant food, excluding dairy products Import: 57,133 tons US\$ 100 million (CIF value)	1. Netherlands- 39% 2. Singapore - 27% 3. New Zealand – 12%	The market is dominated by cereal based infant food (excluding dairy products).	Nestle Malaysia's products dominate the cereal based infant food segment (excluding dairy products).

	ſ		
	USA – 1%		
Snacks Foods;	1. China -	China and Indonesia largely	Local products dominate this
Imm out: (5.720	17%	supply Asian type snacks.	snacks market with a
Import: 65,729 tons	2. Indonesia - 11%		widespread national distribution reach. Malaysia's
10115	3. Thailand		locally produced branded
US\$ 268.4	-9%		products such as Jack & Jill,
million			Roller Coasters, Pringles and
(CIF value)	USA – 7%		Twisties compete on price against imports
Baked products	1. Indonesia	China supplies a variety of	Malaysian products dominate
	-21%	Nabisco biscuit products to	both the cakes and sweet
Import: 38,439	2. China -	Malaysia as well as some	biscuits segments with its
tons	19%	China biscuit brands.	branded price competitive
US\$ 103.9	3. Thailand – 16%	Indonesia supplies Nabisco Kraft's biscuit products.	products such as Julie's, Munchy, Hup Seng, Hwa Tai
million (CIF	- 10%	Thailand supplies Japanese	and Danone's products e.g.
value)		type biscuits.	Chipsmore, Jacob's and alike.
,			1
	U.S.A 5%		
Fresh vegetables	1. China - 57%	China leads in potatoes, garlic, cabbages, and carrots.	Malaysia dominates the market with its consistent
Import:	2. India -	garne, cabbages, and carrots.	ability to supply good quality,
1,277,324 tons	15%	India is the largest supplier of	competitively priced
, ,	3. Thailand	onions.	temperate vegetables.
US\$ 697.1	- 5%	Thailand is the leading	It is a major exporter of fresh
million (CIF		supplier of Capsicum, and	Asian and temperate
value)	USA - 2%	cucumber.	vegetables to Singapore.
Frozen	1. China -	China is the leading supplier	Malaysia produces some
vegetables	29%	of frozen mixed vegetables.	frozen sweet corn. It is not a
, egetueres	2. U.S.A. –	Over 70% of China's exports	major producer of frozen
Import: 27,411	16%	are frozen mixed vegetables,	vegetables.
tons	3. Denmark	mainly targeted at the food	
	- 14%	service sector.	
US\$ 20.2 million (CIF		USA is the largest supplier of	
million (CIF value)		frozen potato products (largely frozen French fries),	
		mainly targeted at the food	
		service. It also supplies frozen	
		cut potato under supermarket	
		house brands.	
Fresh fruits,	1. South	South Africa is the largest	Malaysia does not produce

temperate Import: 335,883 tons US\$ 341.4 million (CIF value)	Africa – 29 % 2. China - 24% 3. USA - 15%	supplier of apples, oranges, lemons, plum, grapefruits and the second largest supplier of grapes and Mandarins. China leads the market with Mandarins and Chinese pears and second largest supplier of apples. USA is the largest supplier of grapes, cherries, strawberries,	fresh temperate fruits.
		raspberries, cranberries; the second largest supplier of oranges, plums, apricots and the third largest supplier of apples.	
Dried fruits Import: 24,794 tons US\$ 30.8 million (CIF value)	1. USA – 35% 2. Thailand - 16% 3. Indonesia - 10% 3. India – 9%	USA is the largest supplier of dried grapes (raisin) and prunes. India is the largest exporter of dried Tamarind to Malaysia.	Malaysia is not a major supplier dried fruits.
Edible nuts Import: 181,130 tons US\$ 171.5 million (CIF value)	1. India - 21% 2. USA - 19% 3. China – 19% 3. Indonesia – 16%	USA is the largest supplier of shelled almonds, pistachio and walnut. China leads in the supply of groundnuts and chestnuts.	Local brands such as Tong Garden, Camel and Tai Sun have a very strong presence in the market.
Sugar confectionery Import: 20,802 tons US\$ 62.3	1. China - 33% 2. Vietnam- 19% 3. Thailand - 14%	Thailand supplies Cloud 9, Nabisko Kopiko, Strepsils, Jack n Jill and various Thai brands.	Malaysia supplies a large variety of products targeted at local consumers, including Dino, Camel, Santa, Hacks, Hudson's and alike.

million (CIF value) Chocolates & Chocolates & Chocolates & Chocolates & Containing 2. U.S.A.– Import: 23,204 Il% d. Taly – 11% USS 143 million (CIF value) Sauces and seasonings 2. Thailand CIF value) CIF value) USS 1.2 million (CIF value) USS 1.2 million (CIF value) CIF value) USS 1.2 million (CIF value) CIF value) CIF value) USS 1.2 million (CIF value) CIF value) CIF value) USS 1.2 million (CIF value) CIF value CIF value) CIF value CIF value C	million (CIE			т
Chocolates & 1. USA supplies Hershey Kisses and Bars which provide an alternative product to chocolate lovers. Malaysia produces a number of good quality chocolate produces. Local manufacturers mainly target consumers that prefer chocolates in conveniently packed single serve bars as well as large bars as well as party packs and in gift boxes. Coroa 11% . Import: 23,204 11% . USS 143 million (CIF value) 1. China – 11% Thailand is a major supplier of fish sauce and chil sauce. Locally manufactured chocolates include well- known brands such as Cadbury, Vochelle and Beryl's. Sauces and 2. Thailand 1. China – 27% Thailand is a major supplier of fish sauce and chil sauce. Locally produced soya sauce, tomato sauce and other Asian sauces have a very strong presence in the market. USS 112 million (CIF value) 12% Singapore – sauce, chicken rice sauce and alike. Locally produced soya sauce, towato sauce and other Asian sauce, bay a very strong presence in the market. USS 112 million (CIF value) 12% China is a major supplier of western sauces such as salad dressing, spaghetti sauce, mixed condiments, barbeque sauce, black pepper sauce, Thousand Island Dressing, salad cream, salsa and alike. Local branded mineral water, juices, cordials and soft drinks dominate the market.		USA - 2%		
Other Food Preparation Singapore - 13% and Bars which provide an alternative product to chocolate lovers. of good quality chocolate products. Local manufacturers mailty target consumers that prefer chocolates in conveniently packed single serve bars as well as large bars as uces have a very strong presence in the market. Suces have a very strong presence in the market. Description of ther high end Asian sauces such soya sauce, oyster sauce, plum sauce and alike. Non-alcoholic beverages 1. Thailand pressing, salad cream, salsa and alike. The USA is a major supplier of western sauces, black pepper sauce. Thousand las and as and rinks as well as other non-alcoholic thers. Non-alcoholic beverages 1. Thail	,	1		
Preparation Containing 13% alternative product to products. Local manufacturers mainly target consumers that prefer chocolates in conveniently packed single serve bars as well as large bars as well as party packs and in gift boxes. US\$ 143 million (CIF value) 11% Locally manufactured chocolates include well- known brands such as Cadbury, Vochelle and Beryl's. Sauces and seasonings 1. China – 2. Thailand Thailand is a major supplier of fish sauce and chili sauce. Locally produced soya sauce, tomato sauce and other Asian sauces have a very strong presence in the market. Support 2.5% Singapore – 4. Indonesia – 9% Singapore supplies high 3. Locally produced soya sauce, tomato sauce and other Asian sauces such as sambal, sauces such as sambal, sauces such as amajor supplier of other high end Asian sauces such soya sauce, oyster sauce, plum sauce and alike. Non-alcoholic 1. Thailand 2. U.S.A. – 8% China is a major supplier of other high end Asian sauces such soya sauce, plus sauce, such as salad dressing, spaghetti sauce, mixed condiments, barbeque sauce, black pepper sauce, mixed condiments, barbeque sauce, slake preper sauce, mixed condiments, barbeque sauce, black pepper sauce, movand Island Dressing, salad cream, salsa and alike. Local branded mineral water, juices, cordials and soft drinks dominate the market.				• 1
Containing Cooa2. U.S.A 11% 3. China - 11% tonschocolate lovers.mainly target consumers that prefer chocolates in conveniently packed single serve bars as well as large bars as well as party packs and in gift boxes.USS 143 million (CIF value)1. China - 11%Thailand is a major supplier of fish sauce and chill sauce. 2. ThailandLocally monuteatured chocolates include well- known brands such as Cadbury, Vochelle and Beryl's.Sauces and seasonings1. China - 2. ThailandThailand is a major supplier of fish sauce and chill sauce. 2. ThailandLocally produced soya sauce, tomato sauce and other Asian sauces such as amajor supplier of other high end Asian sauces such soya sauce, oyster sauce, plum sauce and alike.USS 112 million (CIF value)1. Thailand 12%China is a major supplier of other high end Asian sauces such soya sauce, oyster sauce, plum sauce and alike.Non-alcoholic beverages1. Thailand Asian drinks as well as other and alike.The USA is a major supplier of other high end Asian sauces such soya sauce, oyster sauce, plum sauce and alike.Non-alcoholic beverages1. Thailand Asian drinks as well as other non-alcoholic drinks. million litersLocal branded mineral water, juices, cordials and Asian drinks as well as other non-alcoholic drinks. The USA is the largest			±	
Cocoa 11% 3. China – prefer chocolates in conveniently packed single serve bars as well as large bars as well as party packed single serve bars as well as party packs and in gift boxes. LUS\$ 143 million (CIF value) 1. China – In% Locally manufactured chocolates include well-known brands such as Cadbury, Vochelle and Beryl's. Sauces and seasonings 27% Thailand is a major supplier of fish sauce and chili sauce. Locally produced soya sauce, to mato sauce and other Asian sauces such as sambal, satay, chicken rice sauce and alike. Import: 58,742 2. Thailand Singapore supplies high site. Locally produced soya sauce, to mato sauce and other Asian sauces such as sambal, satay, chicken rice sauce and alike. US\$ 112 million (CIF value) 12% Singapore supplies high site. Singapore supplier of other high end Asian sauces such as sambal, satay, chicken rice sauce and alike. US. S. A. – 8% China is a major supplier of other high end Asian sauces such soya sauce, plum sauce and alike. The USA is a major supplier of western sauces such as salad dressing, spaghetti sauce, mixed condiments, barbeque sauce, black pepper sauce, flux sauce and alike. Non-alcoholic 1. Thailand Thailand leads in supply of pineapple juices, cordials and adit k. Local branded mineral water, juices, cordials and soft drinks dominate the market. Non-alcoholic 1. Thailand Thailand leads in supply of pineapple juices, cordials and soft drinks. Local brand	-		1	μ –
Import: 23,204 tons3. China – 11% 4. Italy – 11%3. China – 11%conveniently packed single serve bars as well as party packs and in gift boxes.US\$ 143 million (CIF value)1. China – 11%Locally manufactured chocolates include well- known brands such as Cadbury. Vochelle and Beryl's.Sauces and seasonings 2.7% tons1. China – 27% 2. ThailandThailand is a major supplier of fish sauce and chili sauce. 2. ThailandLocally produced soya sauce, tomato sauce and other Asian sauces have a very strong presence in the market.Singapore - 2.5% tonsSingapore supplies high quality price competitive Asian sauces such as sambal, satay, chicken rice sauce and alike.Locally produced soya sauce, tomato sauce and other Asian sauces have a very strong presence in the market.US\$ 112 million (CIF value)U.S.A. – 8%China is a major supplier of other high end Asian sauces such soya sauce, oyster sauce, plum sauce and alike.China is a major supplier of other high end Asian sauces such soya sauce, oyster sauce, plum sauce and alike.Non-alcoholic beverages1. Thailand - 35%The USA is a major supplier of meapple juices, cordials and Asian drinks as well as other non-alcoholic drinks. 3.Local branded mineral water, juices, cordials and Asian drinks as other non-alcoholic drinks. The USA is the largest	U		chocolate lovers.	
Import: 23,204 tons11% 4. Italy – 11%serve bars as well as large bars as well as party packs and in gift boxes.USS 143 million (CIF value)1. China – 27% 2. ThailandThailand is a major supplier of fish sauce and chili sauce. 2. Thailand 2. ThailandLocally manufactured chocolates include well- known brands such as Cadbury, Vochelle and Beryl's.Sauces and seasonings1. China – 27% 2. ThailandThailand is a major supplier of fish sauce and chili sauce. Jagnore – Asian sauces such as sambal, satay, chicken rice sauce and alike.Locally manufactured chocolates include well- known brands such as Cadbury, Vochelle and Beryl's.USS 112 million (CIF value)1. Molonesia - 9%Singapore – Asian sauces such as sambal, satay, chicken rice sauce and alike.Locally manufactured chorato sauce and other Asian sauces have a very strong presence in the market.USS 112 million (CIF value)U.S.A. – 8%China is a major supplier of western sauces such as salad dressing, spaghetti sauce, mixed condiments, barbeque sauce, black pepper sauce, Thousand Island Dressing, salad cream, salsa and alike.Local branded mineral water, juices, cordials and ad sink.Non-alcoholic beverages1. Thailand 2. U.S.A. – 15% 3.Thailand leads in supply of pineapple juices, cordials and Asian drinks as well as other non-alcoholic drinks. The USA is the largestLocal branded mineral water, juices, cordials and soft drinks dominate the market.	Cocoa			prefer chocolates in
tons4. Italy – 11%as well as party packs and in gift boxes.US\$ 143 million (CIF value)11%Locally manufactured chocolates include well- known brands such as Cadbury, Vochelle and Beryl's.Sauces and seasonings1. China – 2. Thailand . 2. ThailandThailand is a major supplier of fish sauce and chili sauce. 2. Thailand . 2. Thailand sauce, plack peper . Sauce, plack peper . Sauce, mixed condiments, . barbeque sauce, black peper . Sauce, Thousand Island Dressing, salad cream, salsa . and alike.Local branded mineral water, uices, cordials and . Local branded mineral water, mices, cordials and soft drinks . dominate the market.Non-alcoholic beverages1. Thailand . S. The USA is the largestLocal branded mineral water, uices, cordials and soft drinks . dominate the market.		3. China –		• •
US\$ 143 million (CIF value)11%gift boxes.US\$ 143 million (CIF value)1. China - 2. ChallandThailand is a major supplier of fish sauce and chili sauce. 2. Thailand quality price competitive Singapore - 2.3Locally produced soya sauce, tomato sauce and other Asian sauces have a very strong presence in the market.US\$ 112 million (CIF value)4. Indonesia - 9%Locally produced soya sauce, tomato sauce and other Asian sauces such as sambal, satay, chicken rice sauce and alike.Locally produced soya sauce, tomato sauce and other Asian sauces have a very strong presence in the market.US\$ 112 million (CIF value)4. Indonesia - 9%China is a major supplier of other high end Asian sauces such soya sauce, oyster sauce, plum sauce and alike.China is a major supplier of other high end Asian sauces such soya sauce, mixed condiments, barbeque sauce, black pepper sauce, Thousand Island Dressing, salad cream, salsa and alike.Local branded mineral water, juices, cordials and 2. U.S.ANon-alcoholic beverages1. Thailand - 35% 3.Thailand leads in supply of pineapple juices, cordials and 2. U.S.ALocal branded mineral water, juices, cordials and a soft drinks dominate the market.	Import: 23,204	11%		serve bars as well as large bars
US\$ 143 million (CIF value) 1. China – Locally manufactured chocolates include well- known brands such as Cadbury, Vochelle and Beryl's. Sauces and seasonings 1. China – Thailand is a major supplier of fish sauce and chili sauce. Locally manufactured chocolates include well- known brands such as Cadbury, Vochelle and Beryl's. Sauces and seasonings 2.7% Thailand is a major supplier of fish sauce and chili sauce. Locally produced soya sauce, omato sauce and other Asian sauces have a very strong presence in the market. US\$ 112 million (CIF value) 12% Satay, chicken rice sauce and alike. presence in the market. - 9% U.S.A 8% China is a major supplier of other high end Asian sauces such soya sauce, oyster sauce, plum sauce and alike. The USA is a major supplier of western sauces such as salad dressing, spaghetti sauce, Thousand Island Dressing, salad cream, salsa and alike. Local branded mineral water, juices, cordials and soft drinks dominate the market. Non-alcoholic beverages 1. Thailand 2. U.S.A Thailand leads in supply of pincapple juices, cordials and 2. U.S.A Local branded mineral water, juices, cordials and soft drinks dominate the market.	tons	4. Italy –		as well as party packs and in
(CIF value) Image: Constraint of the search of the sea		11%		gift boxes.
Sauces and seasonings1. China – 27%Thailand is a major supplier of fish sauce and chili sauce. 2. ThailandChocolates include well- known brands such as Cadbury, Vochelle and Beryl's.Sauces and seasonings1. China – 27%Thailand is a major supplier of fish sauce and chili sauce. 2. ThailandLocally produced soya sauce, tomato sauce and other Asian sauces have a very strong presence in the market.Import: 58,742 tons-25%Singapore supplies high quality price competitive Asian sauces such as sambal, satay, chicken rice sauce and alike. -9%Ile and alike.US\$ 112 million (CIF value)12% 4. Indonesia -9%Schina is a major supplier of other high end Asian sauces such soya sauce, oyster sauce, plum sauce and alike.House and alike.The USA is a major supplier of western sauces such as salad dressing, spaghetti sauce, Thousand Island Dressing, salad cream, salsa and alike.Local branded mineral water, juices, cordials and alike.Non-alcoholic beverages1. Thailand - 35% 2. U.S.A. –Thailand leads in supply of pineapple juices, cordials and 2. U.S.A. –Local branded mineral water, juices, cordials and soft drinks, dominate the market.Import: 146 million liters1.6% 3.The USA is the largestLocal branded mineral water, iuices, cordials and soft drinks, dominate the market.	US\$ 143 million			-
Sauces and seasonings1. China – 27%Thailand is a major supplier of fish sauce and chili sauce. 2. Thailand Jumport: 58,742 tonsLocally produced soya sauce, tomato sauce and other Asian sauces have a very strong presence in the market.Import: 58,742 tons-25%Singapore supplies high quality price competitive Asian sauces such as sambal, alike.Locally produced soya sauce, tomato sauce and other Asian sauces have a very strong presence in the market.US\$ 112 million (CIF value)12% 4. Indonesia - 9%Satay, chicken rice sauce and alike.He market.U.S. A 8% volume sauce, plum sauce such as salad dressing, spaghetti sauce, mixed condiments, barbeque sauce, black pepper sauce, Thousand Island Dressing, salad cream, salsa and alike.Local branded mineral water, juices, cordials and soft drinks.Non-alcoholic beverages1. Thailand - 35% 2. U.S. AThailand leads in supply of pineapple juices, cordials and 3. The USA is the largestLocal branded mineral water, juices, cordials and soft drinks.	(CIF value)			Locally manufactured
Sauces and seasonings1. China – 27%Thailand is a major supplier of fish sauce and chili sauce. 2. ThailandLocally produced soya sauce, tomato sauce and other Asian sauces have a very strong presence in the market.Import: 58,742 tons25% 3. quality price competitive Singapore – Asian sauces such as sambal, (CIF value)Locally produced soya sauce, tomato sauce and other Asian sauces have a very strong presence in the market.US\$ 112 million (CIF value)12% 4. Indonesia – 9%Singapore supplier of other high end Asian sauces such soya sauce, oyster sauce, plum sauce and alike.He USA is a major supplier of western sauce, black pepper sauce, Thousand Island Dressing, salad cream, salsa and alike.Local branded mineral water, iuices, cordials and soft drinks. dominate the market.Non-alcoholic beverages1. Thailand a Sine Apie plus is supply of pineapple juices, cordials and 3.Local branded mineral water, iuices, cordials and soft drinks. million litersImport: 146 million liters3.The USA is the largestLocal branded mineral water, iuices, cordials and soft drinks.	` ´			
Sauces and seasonings1. China – 27% 2. ThailandThailand is a major supplier of fish sauce and chili sauce. a fish sauce and chili sauce. tomato sauce and other Asian sauces have a very strong presence in the market.Locally produced soya sauce, tomato sauce and other Asian sauces have a very strong presence in the market.Import: 58,742 tons- 25% 3. Singapore – Singapore – Singapore – Asian sauces such as sambal, satay, chicken rice sauce and alike.Locally produced soya sauce, tomato sauce and other Asian sauces have a very strong presence in the market.US\$ 112 million (CIF value)12% 4. Indonesia – 9%Singapore of other high end Asian sauces such soya sauce, oyster sauce, plum sauce and alike.China is a major supplier of western sauces such as salad dressing, spaghetti sauce, mixed condiments, barbeque sauce, black pepper sauce, Thousand Island Dressing, salad cream, salsa and alike.Local branded mineral water, juices, cordials and soft drinks dominate the market.Non-alcoholic beverages1. Thailand - 35% 2. U.S.A. – Asian drinks as well as other non-alcoholic drinks. million litersLocal branded mineral water, puces, cordials and soft drinks, dominate the market.				
Sauces and seasonings 1. China – 27% Thailand is a major supplier of fish sauce and chili sauce. Locally produced soya sauce, tomato sauce and other Asian sauces have a very strong presence in the market. Import: 58,742 - 25% Singapore supplies high quality price competitive Singapore – Docally produced soya sauce, tomato sauce and other Asian sauces have a very strong presence in the market. US\$ 112 million (CIF value) 12% satay, chicken rice sauce and alike. P% U.S.A. – 8% China is a major supplier of other high end Asian sauces such soya sauce, oyster sauce, plum sauce and alike. The USA is a major supplier of western sauces such as salad dressing, spaghetti sauce, Thousand Island Dressing, salad cream, salsa and alike. Local branded mineral water, juices, cordials and soft drinks dominate the market. Non-alcoholic beverages 1. Thailand - 35% Thailand leads in supply of pineapple juices, cordials and 2. U.S.A. – Local branded mineral water, juices, cordials and soft drinks dominate the market.				
Sauces and seasonings 1. China – 27% Thailand is a major supplier of fish sauce and chili sauce. Locally produced soya sauce, tomato sauce and other Asian sauces have a very strong presence in the market. Import: 58,742 -25% Singapore supplies high quality price competitive Singapore – Asian sauces such as sambal, satay, chicken rice sauce and alike. Locally produced soya sauce, tomato sauce and other Asian sauces have a very strong presence in the market. US\$ 112 million (CIF value) 12% satay, chicken rice sauce and alike. Import sauce, sauce, oyster sauce, plum sauce and alike. US.A. – 8% China is a major supplier of western sauces such as salad dressing, spaghetti sauce, mixed condiments, barbeque sauce, black pepper sauce, Thousand Island Dressing, salad cream, salsa and alike. Local branded mineral water, juices, cordials and soft drinks dominate the market. Non-alcoholic beverages 1. Thailand 2. U.S.A. – 16% Thailand eleads in supply of pineapple juices, cordials and 2. U.S.A. – 16% Local branded mineral water, juices, cordials and soft drinks dominate the market.				-
seasonings 27% 2. Thailand Import: 58,742 2. Thailand Import: 58,742 2. Thailand 2. Thailand 3. Singapore supplies high 3. Quality price competitive Singapore – US\$ 112 million (CIF value) 4. Indonesia -9% U.S.A. – 8% China is a major supplier of other high end Asian sauces such soya sauce, oyster sauce, plum sauce and alike. The USA is a major supplier of western sauces such as salad dressing, spaghetti sauce, Thousand Island Dressing, salad cream, salsa and alike. Non-alcoholic beverages 2. U.S.A. – 1. Thailand Import: 146 million liters 3. The USA is the largest Local branded mineral water, pices, cordials and soft drinks dominate the market.	Sauces and	1. China –	Thailand is a major supplier	
2. Thailand Import: 58,742 tons2. Thailand 25% audity price competitive Singapore – Asian sauces such as sambal, satay, chicken rice sauce and 4. Indonesia - 9%sauces such as sambal, sence in the market.US\$ 112 million (CIF value)12% 4. Indonesia - 9%Singapor supplier of other high end Asian sauces such soya sauce, oyster sauce, plum sauce and alike.researce, plum sauce and alike.Non-alcoholic beverages1. Thailand - 35% 2. U.S.A. – Asian drinks as well as other pineapple juices, cordials and 2. U.S.A. – Asian drinks as well as other million liters1. Thailand - The USA is the largestLocal branded mineral water, juices, cordials and soft drinks dominate the market.			<i>v</i> 11	
Import: 58,742 - 25% Singapore supplies high quality price competitive Singapore – Asian sauces such as sambal, satay, chicken rice sauce and alike. presence in the market. US\$ 112 million (CIF value) 12% satay, chicken rice sauce and alike. p% U.S.A 8% China is a major supplier of other high end Asian sauces such as salad dressing, spaghetti sauce, nplum sauce and alike. The USA is a major supplier of western sauces such as salad dressing, spaghetti sauce, mixed condiments, barbeque sauce, black pepper sauce, Thousand Island Dressing, salad cream, salsa and alike. Local branded mineral water, juices, cordials and soft drinks dominate the market. Non-alcoholic 1. Thailand Thailand leads in supply of pineapple juices, cordials and soft drinks dominate the market. Local branded mineral water, juices, cordials and soft drinks dominate the market. Import: 146 16% non-alcoholic drinks. The USA is the largest	Succiningo		si fish succe and chill budee.	
tons 3. quality price competitive Singapore – Asian sauces such as sambal, satay, chicken rice sauce and alike. US\$ 112 million 12% (CIF value) 4. Indonesia – 9% U.S.A. – 8% China is a major supplier of other high end Asian sauces such soya sauce, oyster sauce, plum sauce and alike. The USA is a major supplier of western sauces such as salad dressing, spaghetti sauce, mixed condiments, barbeque sauce, black pepper sauce, Thousand Island Dressing, salad cream, salsa and alike. Non-alcoholic 1. Thailand heverages - 35% 2. U.S.A. – Asian drinks as well as other non-alcoholic drinks. Import: 146 16% million liters 3.	Import: 58 742		Singapore supplies high	, e
Singapore – 12%Ásian sauces such as sambal, satay, chicken rice sauce and alike. -9%U.S A. – 8%China is a major supplier of other high end Asian sauces such soya sauce, oyster sauce, plum sauce and alike.U.S.A. – 8%China is a major supplier of other high end Asian sauces such soya sauce, oyster sauce, plum sauce and alike.The USA is a major supplier of western sauces such as salad dressing, spaghetti sauce, mixed condiments, barbeque sauce, black pepper sauce, Thousand Island Dressing, salad cream, salsa and alike.Non-alcoholic beverages1. Thailand - 35% 2. U.S.A. –Thailand leads in supply of pineapple juices, cordials and Asian drinks as well as other non-alcoholic drinks.Local branded mineral water, juices, cordials and soft drinks dominate the market.Import: 146 million liters16% 3.The USA is the largestLocal branded mineral water, pineapple juices, cordials and soft drinks.	-		• • • •	presence in the market.
US\$ 112 million (CIF value) 12% satay, chicken rice sauce and alike. 9% V.S.A 8% China is a major supplier of other high end Asian sauces such soya sauce, oyster sauce, plum sauce and alike. The USA is a major supplier of western sauces such as salad dressing, spaghetti sauce, mixed condiments, barbeque sauce, black pepper sauce, Thousand Island Dressing, salad cream, salsa and alike. Local branded mineral water, juices, cordials and soft drinks Non-alcoholic 1. Thailand 2. U.S.A Thailand leads in supply of pineapple juices, cordials and Asian drinks as well as other non-alcoholic drinks. Local branded mineral water, juices, cordials and soft drinks dominate the market.	lons			
(CIF value) 4. Indonesia alike. -9% U.S.A 8% China is a major supplier of other high end Asian sauces such soya sauce, oyster sauce, plum sauce and alike. The USA is a major supplier of western sauces such as salad dressing, spaghetti sauce, mixed condiments, barbeque sauce, black pepper sauce, thousand Island Dressing, salad cream, salsa and alike. Non-alcoholic 1. Thailand Powerages - 35% Import: 146 16% million liters 3.	US\$ 112 million		,	
-9% U.S.A 8% China is a major supplier of other high end Asian sauces such soya sauce, oyster sauce, plum sauce and alike. The USA is a major supplier of western sauces such as salad dressing, spaghetti sauce, mixed condiments, barbeque sauce, black pepper sauce, Thousand Island Dressing, salad cream, salsa and alike. Non-alcoholic beverages 1. Thailand - Thailand leads in supply of pineapple juices, cordials and 2. U.S.A Asian drinks as well as other mon-alcoholic drinks. Local branded mineral water, juices, cordials and soft drinks dominate the market.				
U.S.A 8%China is a major supplier of other high end Asian sauces such soya sauce, oyster sauce, plum sauce and alike.The USA is a major supplier of western sauces such as salad dressing, spaghetti sauce, mixed condiments, barbeque sauce, black pepper sauce, Thousand Island Dressing, salad cream, salsa and alike.Non-alcoholic beverages1. Thailand - 35% 2. U.S.A Import: 146 million litersThailand - Asian drinks as well as other non-alcoholic drinks.Local branded mineral water, juices, cordials and and soft drinks	(CIF value)		апке.	
other high end Asian sauces such soya sauce, oyster sauce, plum sauce and alike. The USA is a major supplier of western sauces such as salad dressing, spaghetti sauce, mixed condiments, barbeque sauce, black pepper sauce, Thousand Island Dressing, salad cream, salsa and alike. Non-alcoholic 1. Thailand beverages - 35% pineapple juices, cordials and 2. U.S.A. – Asian drinks as well as other Import: 146 million liters 3.		- 9%		
other high end Asian sauces such soya sauce, oyster sauce, plum sauce and alike. The USA is a major supplier of western sauces such as salad dressing, spaghetti sauce, mixed condiments, barbeque sauce, black pepper sauce, Thousand Island Dressing, salad cream, salsa and alike. Non-alcoholic 1. Thailand beverages - 35% pineapple juices, cordials and 2. U.S.A. – Asian drinks as well as other Import: 146 million liters 3.			China is a major symplice of	
such soya sauce, oyster sauce, plum sauce and alike.The USA is a major supplier of western sauces such as salad dressing, spaghetti sauce, mixed condiments, barbeque sauce, black pepper sauce, Thousand Island Dressing, salad cream, salsa and alike.Non-alcoholic1. Thailand Pineapple juices, cordials and 2. U.S.A. – Asian drinks as well as other million litersLocal branded mineral water, juices, cordials and dominate the market.		U.S.A 8%	v 11	
plum sauce and alike.The USA is a major supplier of western sauces such as salad dressing, spaghetti sauce, mixed condiments, barbeque sauce, black pepper sauce, Thousand Island Dressing, salad cream, salsa and alike.Non-alcoholic1. Thailand 2. U.S.A. – Import: 146 million litersThailand leads in supply of pineapple juices, cordials and and drinks as well as other non-alcoholic drinks.Local branded mineral water, juices, cordials and soft drinks dominate the market.			•	
Import: 146Import: 146				
of western sauces such as salad dressing, spaghetti sauce, mixed condiments, barbeque sauce, black pepper sauce, Thousand Island Dressing, salad cream, salsa and alike.Non-alcoholic1. Thailandbeverages- 35% 2. U.S.A Asian drinks as well as other million litersLocal branded mineral water, juices, cordials and dominate the market.			plum sauce and alike.	
of western sauces such as salad dressing, spaghetti sauce, mixed condiments, barbeque sauce, black pepper sauce, Thousand Island Dressing, salad cream, salsa and alike.Non-alcoholic1. Thailandbeverages- 35% 2. U.S.A Asian drinks as well as other million litersLocal branded mineral water, 				
salad dressing, spaghetti sauce, mixed condiments, barbeque sauce, black pepper sauce, Thousand Island Dressing, salad cream, salsa and alike.Local branded mineral water, juices, cordials and soft drinks dominate the market.Non-alcoholic beverages1. Thailand 2. U.S.A. – 16%Thailand leads in supply of pineapple juices, cordials and a stan drinks as well as other non-alcoholic drinks.Local branded mineral water, juices, cordials and soft drinks dominate the market.			• • • •	
sauce, mixed condiments, barbeque sauce, black pepper sauce, Thousand Island Dressing, salad cream, salsa and alike.Local branded mineral water, juices, cordials and soft drinks dominate the market.Non-alcoholic1. ThailandThailand leads in supply of pineapple juices, cordials and 2. U.S.A. – Asian drinks as well as other million litersLocal branded mineral water, juices, cordials and soft drinks dominate the market.				
barbeque sauce, black pepper sauce, Thousand Island Dressing, salad cream, salsa and alike.barbeque sauce, black pepper sauce, Thousand Island Dressing, salad cream, salsa and alike.Non-alcoholic1. ThailandThailand leads in supply of pineapple juices, cordials and 2. U.S.A. –Local branded mineral water, juices, cordials and dominate the market.Import: 14616%non-alcoholic drinks. The USA is the largestMon-alcoholic drinks				
sauce, Thousand Island Dressing, salad cream, salsa and alike.Local branded mineral water, juices, cordials and soft drinks dominate the market.Non-alcoholic beverages1. Thailand - 35% 2. U.S.A. –Thailand leads in supply of pineapple juices, cordials and 2. U.S.A. –Local branded mineral water, juices, cordials and dominate the market.Import: 146 million liters16% 3.non-alcoholic drinks. The USA is the largestImport: 146 and alike.				
Dressing, salad cream, salsa and alike.Dressing, salad cream, salsa and alike.Non-alcoholic1. ThailandThailand leads in supply of pineapple juices, cordials and 2. U.S.A. –Local branded mineral water, juices, cordials and soft drinks dominate the market.Import: 14616% 3.non-alcoholic drinks. The USA is the largestHow salsa and alike.				
and alike.Non-alcoholic1. ThailandThailand leads in supply of pineapple juices, cordials and 2. U.S.A. –Local branded mineral water, juices, cordials and dominate the market.Import: 14616%non-alcoholic drinks. The USA is the largestdominate the market.				
Non-alcoholic1. ThailandThailand leads in supply of pineapple juices, cordials and 2. U.S.A. –Local branded mineral water, juices, cordials and dominate the market.Import: 14616%non-alcoholic drinks. The USA is the largestLocal branded mineral water, juices, cordials and dominate the market.			_	
beverages- 35%pineapple juices, cordials and Asian drinks as well as other non-alcoholic drinks.juices, cordials and soft drinks dominate the market.Import: 14616%non-alcoholic drinks.dominate the market.million liters3.The USA is the largest				
2. U.S.A. –Asian drinks as well as other non-alcoholic drinks.dominate the market.Import: 14616% 3.non-alcoholic drinks.3.The USA is the largest				· · · · · · · · · · · · · · · · · · ·
Import: 14616%non-alcoholic drinks.million liters3.The USA is the largest	beverages			-
million liters 3. The USA is the largest		2. U.S.A. –	Asian drinks as well as other	dominate the market.
6	Import: 146	16%	non-alcoholic drinks.	
	-	3.	The USA is the largest	
		Singapore -	supplier of tomato juice and	

US\$ 147.6 million (CIF value)	11%	mixed fruit and/ vegetable juices to Malaysia with products such as Welch's, Del Monte, Minute Maid, Ocean Spray.	
Wine Import: 10.4 million liters US\$ 93.4 million (CIF value)	1. Australia - 45% 2. France – 16% 3. China – 12% 4. Chile – 6% USA - 2%	Australia has developed a higher presence in the market because of its price competitive New World grape wines and strong brand presence. France dominates the food service market and competes on quality and price. USA supplies well-known brands of New World wines to both the retail and food service sectors.	Malaysia does not produce any grape wine.
Beer Import: 64.8 million liters US\$ 76.1 million (CIF value)	1. Singapore - 27% 2. Netherlands - 20% 3. China - 14% USA- 3%	Singapore is a major re- exporter of foreign beer into Malaysia, including beers from Belgium, Denmark, Germany and Mexico. Most of these are very price competitive beers with brands that are not well-known to the consumers. Netherlands exports Grolsch and Breda which is supplied to the mid to high end western-style food service sector in the major cities and tourist centers such as Langkawi. China exports TsingTao and Vaning beers to Malaysia	The market is dominated by locally brewed beers. Malaysia has two major breweries that are aggressive brand driven businesses which proactively protect their market shares.
Spirits	1. France - 38%	Yanjing beers to Malaysia. UK dominates in the supply of whiskies, rum and Gin.	Local production is negligible.

Import: 29.2 million liters US\$ 403.1 million (CIF value)	2. UK - 27% 3. Singapore - 13% 4. Netherlands - 9% USA - 0.6%	France and Netherlands dominate the brandy sector with their well-known brands.	
Pet food Import: 70,012 tons US\$ 106.2 million (CIF	1. Thailand - 63% 2. USA - 12% 3. China – 5% 4. Australia	The market is dominated by Pedigree & Whiskas (Thailand), Friskies (Australia), and Purina (Thailand & USA). Thailand also supplies very price competitive CP Smartheart	Malaysia does not produce any processed and packed pet foods.
value)	- 4%	(Thai brand).	

(Source: Department of Statistics, market observations and trade comments)

5. Best products prospects

Category A: Products Present in the Market That Have Good Sales Potential

Product category	2011 Imports	2015 Imports	5 year Average Annual Import Growth Rate	Import Tariff Rate	Key constraints over market development	Market attractiveness for USA
Breakfast cereals	12,465 tons	9,322 tons	4% growth per annum.	2-5% duty charged on oats	Strengths of Nestlé and Kellogg's in	Category A. An attractive
	US\$ 28.9 million (CIF	US\$ 25.1 million (CIF		products. Other products incur 7%	the market.	market for long term development based on higher

	value)	value)		duty.		disposable incomes and related changing eating habits. The breakfast cereals market has not been fully exploited yet and can be further developed and expanded.
Snack Foods	57,529 tons US\$ 213.8 million (CIF value)	65,729 tons US\$ 268.4 million (CIF value)	10% growth per annum.	6% import duty	Strong competition from price competitive good quality locally produced branded products.	Category A. Malaysians snack all day. This market continues to be attractive for well-known brands from the USA, particularly new product types not yet available in the Malaysian market. U.S. exporters should capitalize on the growth in this market.
Frozen vegetables	16,926 tons US\$ 15.1 million (CIF value)	27,411 tons US\$ 20.2 million (CIF value)	7% growth per annum.	Nil except for frozen sweet corn which attracts 5% import duty.	Products are mainly demanded by the food service sector (western style restaurants) as most consumers prefer fresh vegetables	Category A. Good prospects continue to exist for certain frozen vegetables supplied by the USA that are in demand by Malaysian

					which are readily	consumers.
					available all	Note: Food
					year round.	service demand
					5	continues to be
						important.
Fresh	348,639	335,883	13%	5% import	Growth in	Category A.
fruits,	tons	tons	growth per	duty	demand is still	00008019110
temperate			annum.	except for	being seen in	Opportunities
b	US\$	US\$		fresh	oranges,	exist for US
	211	341.4		oranges	mandarins,	exporters to
	million	million		which	grapes, pears	capitalize on
	(CIF	(CIF		attracts no	and apples as	growth in the
	value)	value)		import	well as stone	berries and
	(uiue)	(uruc)		duty.	fruits and	stone fruits
				aaty.	berries while	segment as
					demand is	consumers are
					declining for	looking for
					kiwifruits.	alternatives and
						are becoming
						more familiar
						with them.
						There are
						opportunities to
						supply of
						mandarins and
						tangerines
						which are in
						huge demand
						around the
						Chinese New
						Year periods.
						Potential exists
						for new
						varieties of
						apples, pears
						and oranges to
						create impetus
						for further
						growth.
Dairy	288,828	437,357	2%	20%	High levels of	Category A for
	tons	tons	growth per	import	existing	Yoghurt, infant
			annum.	duty on	competition	milk powder,
	US\$	US\$ 1.1		liquid milk	for market	cheese
	994.9	billion		(in quota),	share amongst	products.
	million	(CIF		50%	key suppliers,	

	(CIF value)	value)		import duty on liquid milk (out of quota), 5% import duty on frozen milk and other milk powder under HS 040291. Nil for other products.	both local and overseas, making new entry difficult and costly. The USA is the second largest supplier of yoghurt and milk powder and the third largest supplier of cheese.	Good sales potential exists particularly for retail packed infant milk powder, pizza cheese and other grated cheese. Category C for other retail packed dairy products. This segment is not so attractive for other retail packed dairy products.
Chocolates	20,689 tons US\$ 122.7 million (CIF value)	23,204 tons US\$ 143 million (CIF value)	15% growth per annum.	15% import duty charged	Strong competition from locally manufactured branded products.	Category A. Opportunities exist in supplying gift chocolates, novelties and exotic chocolate products to capitalize on festive demands during the year end gift giving period.
Sauces and	36,553	58,742	14%	10%	Very strong competition	Category A.
seasonings	tons	tons	growth. The	import duty for	from local	Opportunities
	US\$	US\$ 112	market is	soya sauce	soya sauce	exist to
	75.8 million	million (CIF	dominated by local	and tomato sauce and	and tomato sauce which	continue to supply to the
	(CIF	value)	Asian	similar	meet closely	retail sector,
	value)	,	sauces, but	sauces.	with	particularly
			all western		consumer	western sauces
			sauces and	5% import	taste and price	not

Non- alcoholic beverages	119.3 million liters US\$ 129.4 million (CIF value)	146.5 million liters US\$ 147.7 million (CIF value)	seasonings are imported. 18% growth. The market is dominated by local products which meet closely with consumer taste. Import growth is mainly in un- sweetened beverages, including bottled	duty for other sauces except for prepared mustard which is nil. Nil for fruit juices, except for pineapple juice which attracts 20% import duty and guava juice which attracts 6% import duty. 20% import duty on mineral	expectations. USA has created a strong position in supplying western sauces to Malaysia. Very strong competition from local products and brands which meet closely with consumer taste and price expectations.	manufactured in Malaysia. Category A. Category A. Opportunities exist for US exporters to supply juices (fruits and mixture of fruits and wegetables), sparkling juices (for festive seasons and celebrations) as well as products that can be targeted at the growing health food and organic food segments of the
			•	-		organic food segments of the market.
Wine	6 million liters	10.4 million liters	15% growth per annum.	Import duty of RM23 per liter for sparkling	Wine is being consumed by the younger generation of adult urban	Category A. Opportunities exist for US exporters to
	US\$ 79.2 million (CIF	US\$ 93.4 million (CIF		wine. Import duty of RM7 per	Malaysian Chinese and Indians, particularly	expand this market for their new world wines as

	value)	value)		liter for other wines. Excise Duty of 15% and RM34/Ltr for sparkling wine or	those educated abroad and/or are well- travelled.	increasing number of young Malaysians acquire a taste for wines as opposed to whiskey and brandy.
Pet food	33,473 tons	70,012 tons	11% growth per annum.	15% and RM 12/Ltr for other grape wines.	It is increasingly fashionable	Category A. This market
	US\$ 74.6 million (CIF value)	US\$ 106.3 million (CIF value)			for the middle to upper income groups to own exotic pet dogs and cats. Few constraints/ barriers exist	continues to be attractive for the USA and US exporters should capitalize on the growth in this market.
					under conditions where disposable income is growing.	

Category B: U.S. Products not Present in Significant Quantities in the Market That Have Good Sales Potential

Product	2011	2015	5 year	Import	Key	Market
category	Imports	Imports	Average	Tariff	constraints	attractiveness

			Annual Import Growth Rate	Rate	over market development	for USA
Baked products	28,718 tons US\$ 68.1 million (CIF value)	38,439 tons US\$ 103.9 million (CIF value)	14% growth. Fast growing market, popular amongst all consumers, particularly cakes and sweet biscuits eaten as a snack.	6% on sweet biscuits, waffles and wafers, un- sweetened biscuits. Nil for other baked products.	Strong competition from price competitive good quality locally produced branded products.	Category B. Malaysians like to snack all day long. Baked products popular snacks. U.S. exporters should capitalize on the growth in this market and consider exporting unique and exotic products of acceptable taste and flavor, products not readily available in this region.
Fresh vegetables	1,021,256 tons US\$ 573.1 million (CIF value)	1,277,324 tons US\$ 697.1 million (CIF value)	5% growth per annum.	Nil	Competition from local suppliers and China which supply mainly Asian vegetables to the market. The bulk of demand is for Asian fresh vegetables.	Category B. Category B. Demand for fresh temperate vegetables will continue to grow as more varieties are adopted into local food cul-ture, particularly broccoli, cauli-flower,

						carrots and asparagus.
Dried fruits	24,501 tons US\$ 27.4 million (CIF value)	Imports: 24,794 tons US\$ 30.7 million (CIF value)	17% growth mainly for dried Tamarind products	5% import duty applies. Nil on dried dates and dried grapes.	Maturing market for traditional dried fruits such as raisins and prunes. Slow growth in dried fruits such as figs, avocado, apricot, apple, peach and other dried fruits.	Category B. U.S. exports dominate the raisins segment and continue to have a major share in dried prunes. Opportunities exist to supply to the growing health food and organic food segments of the retail market.

Product category	2011 Imports	2015 Imports	5 year Average Annual Import Growth Rate	Import Tariff Rate	Key constraints over market development	Market attractiveness for USA
Chicken Cuts,	40,155 tons	42,042 tons	8% growth per annum	Import duty of 20% (in	Halal certification	Category C.
frozen	US\$ 102.7 million (CIF value)	US\$ 89.4 million (CIF value)	Imports fluctuate from year to year, depending on the local supply situation. Market is dominated by local chicken.	quota) and 40% (out of quota).	approved by Malaysian religious authority is required. Well- developed local poultry farming industry.	This market continues to be a challenge the market is already well served by local sources. There is an import restriction on chicken.
Dairy	236,325	380,224	9% growth	20% import	High levels of	Category C for

tons	tons	per annum.	duty on	existing competition	other retail packed dairy
US\$	US\$ 1.0		liquid milk	for market	products.
922.6	billion		(in quota),		
			50% import	share amongst	This segment is
million	χ -		duty on	key suppliers,	not particularly
(CIF	value)		liquid milk	both local and	attractive for
value)			(out of	overseas,	other retail
			quota), 5%	making new	packed dairy
			import duty	entry difficult	products.
			on frozen	and costly.	
			milk and		Category A for
			other milk	The USA is	Yoghurt, infant
			powder	the second	milk powder,
			under HS	largest	cheese products
			040291.	supplier of	targeted at the
				yoghurt and	middle to high
			Nil for	milk powder	income
			other	and the third	consumers.
			products.	largest	
				supplier of	There is good
				cheese.	sales potential
					particularly for
					retail packed
					infant milk
					powder, pizza
					cheese and
					other grated
					cheese.

END OF REPORT.