



**Required Report:** Required - Public Distribution

**Date:** June 18,2020 Report Number: AS2020-0015

# **Report Name:** Retail Foods

Country: Australia

Post: Canberra

Report Category: Retail Foods

**Prepared By:** Lindy Crothers

Approved By: Levin Flake

### **Report Highlights:**

Health, wellness, and the environment continue to be key purchasing factors for Australian consumers. Portion sizes are increasingly important as consumers want quality over quantity, and they expect packaging to be informative and environmentally responsible. The value of food and liquor retailing in Australia rose by four percent in 2019 to A\$163.9 billion (US\$115.7 billion). Supermarket and grocery expenditures continue to account for the bulk of food retailing purchases with a share of 69 percent. The United States accounted for US\$1.2 billion (11 percent) of Australia's total food related imports in 2019. Despite the effects of COVID-19, Australia's economy is expected to recover relatively quickly, and the market remains an excellent opportunity for U.S. exporters.

# Market Fact Sheet: Australia

#### **Executive Summary**

Australia has proven to be an appealing and profitable market for U.S. companies for many years. Underpinning Australia's strong economy is its open and transparent trade and investment environment, and strong trade and economic links with emerging economies, particularly in Asia.

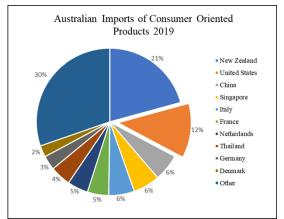
Australia is the world's 13th largest economy, with nominal GDP estimated to be \$1.5 trillion in 2019. Australia has one of the highest levels of per capita GDP in the world and is ranked sixth for median wealth per adult according to Credit Suisse's 2019 Global Wealth Report. Prior to the onset of COVID-19 the Australian economy recorded 29 years of consecutive economic growth. The Reserve Bank of Australia forecasts growth to fall by around eight percent in the June quarter of 2020, before rebounding towards the end of the year. Unemployment is expected to rise to around eight percent in mid-2020, before falling gradually over 2021. Australia implemented strong restrictions to COVID-19 and has had one of the lowest rates of infections globally.

The of food and liquor retailing industry in Australia is valued at A\$164 billion (US\$115 billion). Supermarket and grocery expenditures continue to account for the bulk of food retailing purchases with a share of 69 percent.

The U.S. - Australia Free Trade Agreement provides advantages for U.S. products as tariff rates for many U.S. food products exported to Australia are zero.

#### **Imports of Consumer Oriented Products**

The value of Australian consumer-oriented food imports totaled \$9.8 billion in 2019. The U.S. accounted for US\$1.2 billion or 12 percent of total imports. Most of Australia's imports in these sectors are sourced from New Zealand and the United States is the second largest supplier.



Source: Australian Bureau of Statistics

#### **Food Service Industry**

The Australian consumer foodservice industry is valued at A\$58 billion (US\$44 billion). By far the largest proportion of the Australia's foodservice industry is the consumer foodservice sector, which consists of more than 71,000 outlets. An ageing population is likely to fuel faster growth in the institutional foodservice sector compared to the commercial foodservice sector. For more information, please see the latest Food Service report.

#### Quick Facts CY 2019

**Total Imports of Consumer Oriented Products** – \$9.8 billion **U.S. Share** (12%) – \$1.2 billion

Food Industry by Channels (\$ billion)

Imports - Consumer Oriented Total	\$9.8
Imports – US Share	\$1.2
Exports – Consumer Oriented Total	\$21.4
Exports – to the US	\$2.9
Total Food Retailing	\$124.0
Food Manufacturing Turnover	\$82.5

#### **Top Australian Food Retailers**

1) Woolworths	2) Coles (Wesfarmers)
3) Aldi	4) Metcash/IGA

#### **GDP**/Population

Population – 25.6 million GDP (*\$ trillion*) – \$1.4 GDP per capita – \$57,000

Sources: Trade Data Monitor; Australian Bureau of Statistics, Trading Economics

Strengths/Weaknesses/Opportunities/Threats					
Strengths	Weaknesses				
<ul> <li>U.S. culture well accepted and similar to Australia.</li> <li>No language barriers</li> <li>U.S. products have excellent image and acceptance.</li> <li>Northern hemisphere seasonal advantage for fresh foods, e.g. fruit and vegetables.</li> </ul>	<ul> <li>Australia has strict quarantine requirements for fresh products. Import permits are required for fresh produce and some products are prohibited.</li> <li>Australia is a significant producer of a similar variety of agricultural products.</li> <li>Australian labeling and advertising laws are different from the United States, which may require some changes to food labels.</li> </ul>				
Opportunities	Threats				
<ul> <li>The U.S./Australia Free Trade Agreement enables many U.S. products to enter Australia tariff free.</li> <li>Australian consumers are experimental and desire new and innovative products.</li> <li>Opportunity to trial innovative products and capture/gain market share.</li> <li>Opportunity to enter into private label arrangements as major players expand their private label offerings.</li> </ul>	<ul> <li>"Buy Australian" campaign is significant.</li> <li>A focus on fresh food presentation by the major supermarket chains provides advantages to local producers.</li> <li>Most categories have substantial market leaders.</li> <li>Country of origin labeling is compulsory and many Australian made products bear the "Australian Made" logo.</li> </ul>				

**Data Sources:** Trade Data Monitor; Australian Bureau of Statistics; Euromonitor; IBISWorld

Contact: FAS Canberra, Australia; AgCanberra@fas.usda.gov

## <u>SECTION 1 – MARKET SUMMARY</u>

- The value of Australian consumer oriented (i.e., snack foods, breakfast cereals, meat and poultry, dairy, eggs and products, fresh fruit and vegetables, processed fruit and vegetables, fruit and vegetable juices, nuts, wine, beer, nursery products, pet food, etc.), fish, and seafood imports totaled US\$11.2 billion in 2019. The U.S. accounted for US\$1.22 billion or 11 percent of Australia's total food related imports. Most Australia's imports in these sectors are sourced from New Zealand the United States is the second largest supplier.
- The value of food and liquor retailing in Australia rose by four percent in 2019 totaling A\$163.9 billion (\$115.7 billion). Supermarket and grocery expenditures continue to account for the bulk of food retailing purchases with a share of 69 percent.
- COVID-19 grocery panic buying and stockpiling during the early stages of the pandemic boosted revenue by 4.6 percent. However, projected tough economic conditions going forward and falling consumer sentiment will likely constrain expenditure.
- Consumer aspirations, both personal and social, along with product developments by suppliers and retailers, continue to be important influences on shopping choices. For example: **Sustainability:** Consumers support products and brands that address concerns for better environmental outcomes. Food producers and retailers have made considerable investments into sustainability platforms. **Waste reduction:** Consumers desire to reduce household food waste. **Integrity of food production systems:** Consumers have supported products positioned to resonate with them (such as free-range egg, poultry, and meat products). **Healthy eating:** The high profile given to obesity has increased the awareness of managing portion sizes.



## <u>SECTION 2 – CHECKLIST FOR MARKET ENTRY</u>

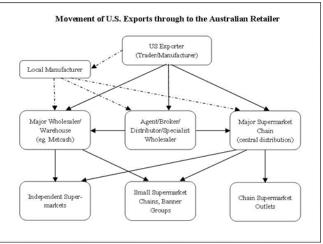
### ENTRY STRATEGY

- Enter the market through a distributor, importer, agent, or broker who then targets specific food categories or merchandise managers at major wholesalers and major supermarket chains. Major chains and wholesalers have their own distribution centers and national coverage. Targeting major chains through an agent/distributor will reduce the risk of entering an inappropriate state market in Australia. Specialist distributors or wholesalers may also be approached.
- Product promotion product launches for supermarkets are popular and effective. Provide agent/distributor with promotional material and product suitable for in-store demonstrations.
- To enhance marketing activities, exporters should consider combining promotional advertising such as instore displays and store catalogues, major industry magazines (e.g. Retail World), newspapers, television, radio, and public transport.
- Exhibit at Australian food shows. Fine Food Australia, the premier international food, drink and equipment exhibition is endorsed by the U.S. Department of Agriculture and is held each September, alternating between

Sydney and Melbourne (see <u>http://www.finefoodaustralia.com.au/</u> for more information). Major buyers and importers from all over the country and region attend. Due to Australia's large geographic size (see map above) and the high cost of internal airfares and transport, exhibiting at trade shows such as Fine Food is the most cost-effective way for U.S. companies to meet potential partners and customers for consumer-oriented food products in Australia.

### MARKET STRUCTURE

### **Distribution Channels**



- Distribution centers and wholesalers are the two main distribution channels to enter major supermarkets and smaller supermarket chains. Distribution points in Australia are centralized. All major supermarket chains and warehouse/wholesale clubs operate their own network of national and regional distribution centers.
- Food products will be stored in warehouses prior to delivery.
- Transport between distribution centers in Australia is predominantly by road.
- Product flows in a similar manner for each of the major supermarkets chains, with each operating central distribution centers.
- Independent supermarkets and smaller supermarket chains purchase their food products through the major wholesalers or direct from manufacturers. The larger chains are also direct importers.
- Banner groups, such as the Independent Grocers of Australia (IGA), are used by many independent retailers to improve the buying, advertising, and competitive power of smaller grocery and convenience stores. Under banner groups, retailers can negotiate better prices, coordinate marketing campaigns, and collaborate to establish new programs that benefit consumers.

### **Types of Retail Outlets**

- The **traditional grocery retailers** channel has been shrinking and losing market share to modern grocery retailers such as supermarkets. Liquor retail establishments have propped up this sector.
- Australians tend to choose **modern grocery retailers** over traditional ones due to the more comprehensive range of products than traditional retailers. Modern grocery retailers such as supermarkets also compete with the offering of food specialists such as bakers and butchers, as well as health food stores and confectioners. Furthermore, the scale of these modern grocery retailers allows them to offer better prices, further encouraging consumers to choose this channel.
- **Independent small grocers** remain at a disadvantage to modern grocery retailers due to their lower buying power and economies of scale. They are also unable to match the marketing spend of larger modern retailers leading to them struggling to compete.
- **Food/drink/tobacco specialists** remained the leading distribution channel for **alcoholic drinks** in Australia. This channel was led by Woolworths' BWS and Dan Murphy's, Australia's biggest liquor retailer, and

Wesfarmers' First Choice and Liquorland. Nine out of ten sales of alcoholic drinks by value are from food/drink/tobacco specialists.

• The **other grocery retailers** channel is comprised of small retail formats with a primary focus on selling food, beverages, and tobacco. These include outlets specializing in health food, organic products, and dietary supplements, as well as those offering direct sales from producers such as wholesale markets, vineyards, dairies, and farms.

Grocery Sules by Retailer Type: Run							
Retailer Type	2015	2016	2017	2018	2019		
Convenience Stores	2,707	2,763	2,808	2,847	2,860		
Discounters	6,088	6,818	7,964	8,968	9,739		
Forecourt Retailers	7,242	7,626	7,839	8,083	8,233		
Hypermarkets	-	_	_	-	-		
Supermarkets	82,793	84,562	86,887	89,928	92,618		
Total Modern Grocery Retailers	98,830	101,769	105,498	110,058	113,448		
Traditional Grocery Retailers	23,903	24,033	24,5922	25,219	25,499		
All Grocery Retailers	122,733	125,802	130,090	135,277	138,947		

<b>Grocery Sa</b>	les by	Retailer	Type:	A\$m
-------------------	--------	----------	-------	------

Source: Euromonitor International, Retailing in Australia

### SECTOR TRENDS AND MAJOR PLAYERS

### **Key Players**

- Woolworths is an Australian-owned company that has been trading since the 1920s. Woolworths is the number one player in the grocery sector with a 38 percent value share of the market in 2019.
- **Coles** supermarkets are part of Wesfarmers Limited and are the second largest player in the grocery sector with a 29 percent value share in 2019.
- Aldi Stores Supermarkets Pty Ltd, the German based international discount food retailer which began trading in Australia in 2001, is the only discounter in Australia and continues to increase its market share (10 percent in 2019).
- Metcash Trading Limited Australasia ranks fourth in supermarkets in value terms (7 percent in 2019). Metcash is Australia's largest grocery <u>wholesaler</u> and is a leading marketing and distribution company operating in the food, and other fast-moving consumer goods, categories.
- **Hypermarkets** there are no hypermarkets in Australia, with no investment made by retailers to develop the channel since a failed attempt by Coles in the 1990s.

### Trends in Retail Food and Sub-sectors

- The supermarkets industry is one of the most fiercely competitive sectors in Australia with the rapid growth of German-owned ALDI over the past five years significantly altering the industry.
- Changing consumer sentiment and shopping preferences have also influenced the industry's trading conditions. Shoppers have shifted their shopping habits over the last decade with some of the key determinants being food safety, location, and good value.
- Most grocery shopping is still done in the major supermarkets with consumers preferring the convenience over supporting local and independent outlets. However, shoppers indicated that local greengrocers and markets hold sentimental value and they would choose to go to them, if possible, for their fresh fruit and vegetable purchases.
- Supermarkets and grocery stores continue to maintain most of the retail food market share, at around 68 percent. The market share of cafés, restaurants and takeaway food outlets is around 17 percent, reflecting consumers' continued desire for convenience. Other food retailers, such as butchers and bakeries, remain relatively stable with around 5-6 percent market share.

- Aggressive pricing initiatives taken by the major supermarket retailers in recent years are expected to last for the longer term. Competition within grocery retailing is expected to intensify with aggressive discounting continuing to be used to appeal to value-conscious consumers.
- **Private label** in Australia tends to be more prominent in the grocery channel. ALDI's private-label strategy has been so successful in Australia that it has changed the perception that Australians had of the quality of private-label brands. Leading supermarket operators, Coles and Woolworths, are increasing their range of private-label products each year.
- Growing satisfaction with private label products has resulted in many consumers sticking with those products even during periods of positive consumer sentiment when they would have previously switched back to branded products.
- Warehouse clubs made an aggressive expansion in 2011 following the launch of Costco's first store in Melbourne in 2009 and its expansion since to all main cities across Australia. This presents a further challenge to value gains for supermarkets. Costco remains the only warehouse club in the Australian market and offers a variety of U.S. and Australian products.
- **Convenience stores** focus on providing a daily routine stop for consumers, with an emphasis on driving visit frequency through selling freshly prepared hot food and drinks to attract time-pressed customers. The industry only includes businesses that primarily sell convenience store goods and excludes all service (gas) stations and is therefore highly fragmented and diverse, with a significant number of owner-operated enterprises which include stores operating under banner groups and franchise agreements which are usually run as individual businesses.
- Convenience stores in Australia are facing growing competition from smaller-sized supermarkets. Best exemplified by the Woolworths Metro and Coles Local formats, these smaller outlets are increasingly found in busy inner city locations and densely populated suburban areas. Like convenience stores, they target time-pressed consumers who tend to shop more frequently, but buy fewer items at a time. Crucially, however, smaller supermarkets generally offer lower prices, while some also serve as "click and collect" points for online customers.
- The **independent small grocers** channel has been struggling to differentiate itself in order to compete with modern grocery retailers, with many players exiting the channel or joining a larger banner. This channel will remain at a competitive disadvantage to supermarkets due to the weaker buying power and economies of scale of the larger businesses. Independent players are also unable to match the marketing budgets of larger retailers and will therefore struggle to compete.

### **Consumer Trends**

- **Positive nutrition:** The drive to make food and beverages healthier continues to gain momentum in Australia. Australian consumers are looking for constructive guidance to assist their food and beverage purchases rather than being told "what not to eat." This encompasses a movement from food avoidance (such as products with reduced fat and sugar) to positive nutrition and the inclusion of healthy food and ingredients.
- **Healthy indulgence:** Australians are not really interested in strict diet plans, but there is a huge spike in people trying to control their portion sizes. They do not want to cut out certain food groups or flavors, but they are willing to control the amount they eat.
- Demand for **healthy food** is being boosted by demographic shifts. An aging population and rising birth rates have both had a positive impact on the development of the health and wellness market since 2005.
- **Freshness** is an important area of concern for packaged food sales. Foodservice players and consumers appreciate the peace of mind from knowing the offerings are in good condition. This can be achieved with single-serve pack sizes, resealable packaging, and clear on-pack communication.
- **Food priorities** a recent report on food consumption, habits, attitudes and trends determined Australia's top five food priorities are: eating more fresh fruit and vegetables; smaller portion sizes; reducing sugar intake from food; eating healthier snacks; and cutting down on fat.

- **Snacking still popular** two-thirds of respondents to a recent survey indicated that they eat between meals and that healthy snacks are a priority. Organic savory snacks are increasingly popular
- **Health concerns** among Australians increasingly encompass not only finished products, but also the production process. The same is true about ethical and environmental concerns, with issues like sustainable production, fair wages for farmers and animal welfare playing an increasingly influential role in consumer purchasing decisions.
- **Organic** packaged food is second strongest performer among the main health and wellness packaged food categories in this regard, after "free from." One factor constraining the development of this sector in Australia is the difficulty in obtaining official accreditation, a process that can take up to three years. This is among the reasons why organic packaged food products tend to have high prices as compared to standard alternatives, which limits demand. Demand for organic packaged food is expected to continue outstripping supply, which will continue to hinder the development of the category locally but presents excellent opportunities for U.S. exporters.
- **Packaging** has grown in importance in recent years and innovative packaging is a valuable selling point in the Australian market. Packaging ensures that offerings conform to market trends by communicating unique selling points and offering freshness and convenience. By being lightweight, packaging can reduce the carbon footprint of transportation. Australian consumers expect that packaging will be recyclable. A recent study found that 50 percent of Australians think food and drink products are over-packaged and 69 percent would consider boycotting a product if it did not meet their environmental criteria. Due to consumer demand, major supermarkets continue to remove as much plastic packaging as possible from their fresh produce sections.
- Online shopping Australian consumers have traditionally been slow to go online for groceries, preferring to shop in-store, particularly for fresh products. However, the COVID-19 pandemic has dramatically changed this, with revenue from online grocery sales forecast to increase by 56 percent in 2019-20 (July-June). It is expected that usage online shopping will be permanently affected to some degree as consumers continue to practice social distancing. This will be particularly the case for older consumers wishing to reduce exposure risks.

## <u>SECTION 3 – COMPETITION</u>

### **Competitive Analysis**

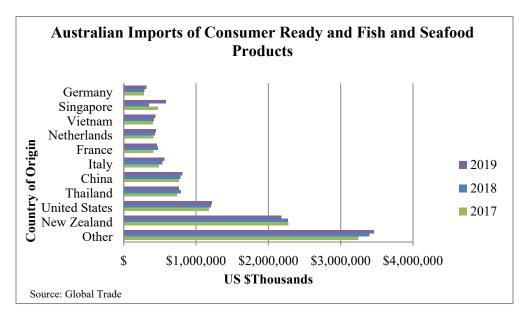
- Imported products will have to compete with 'Australian Made' products. Australians generally have a keen awareness and affinity for buying Australian made goods. Over two-thirds of Australian consumers indicate they believe it is important for grocery products to be sourced locally. However only one-third claim to actually buy local food and drinks regularly. Higher prices continue to be a major drawback of local offerings, with lower prices more important to some shoppers than a product being produced locally.
- Imported products need to be **competitively priced** to compete with the growing number of discount chain stores.
- Offerings to the major chains need to be different and **innovative** they are not looking for additional suppliers of basic products.
- **Food labeling** in Australia is stringent and has different requirements than in the United States. Full details of Australia's food labeling regulations can be found in the Food and Agriculture Import Regulations and Standards (FAIRS) report, which is updated each year. The latest copy of the FAIRS report is available on the <u>FAS website</u>.
- Manufacturers need to consider the costs involved with changes in labeling for a relatively small market (Australia's population is just over 25 million). Sometimes the quantity required for the Australian market is not compatible with large volume U.S. production. An option that is currently used for some U.S. branded products is labeling that satisfies many different export markets. This assists in making the Australian market more accessible.

### **Comparative Advantage of U.S. Products**

- The United States is the second largest supplier (behind New Zealand) of imported consumer-oriented foodstuffs to the Australian market, holding a 12 percent share in 2018 valued at more than \$1.1 billion.
- The U.S./Australia Free Trade Agreement signed in 2005 allows most U.S. products to enter the Australian market tariff free.
- Due to the large U.S. market, U.S. manufacturers can develop a range of products far beyond that which can be achieved by smaller manufacturers in Australia. This enables U.S. exporters to deliver innovative product lines that are otherwise not available from Australian manufacturers.
- U.S. products are well regarded as safe (regarding food safety) and a good value for money.
- The Australian market is very 'Americanized' and most food categories are compatible with Australian tastes. Many categories are already dominated by American brands, such as Kraft, Mars, Campbell's, Kellogg's, Coca-Cola, and Pepsi, who have been very successful in the Australian market.
- Most of these U.S.-owned food manufacturers also have a long-standing manufacturing presence in the Australian market, thereby making market entry easier.

### Value of Imported Food vs Domestic Products

- The value of total Australian imports of consumer oriented (i.e., snack foods, breakfast cereals, meat and poultry, dairy, eggs and products, fresh fruit and vegetables, processed fruit and vegetables, fruit and vegetable juices, nuts, wine, beer, nursery products, pet food, etc.), fish, and seafood imports was US\$11.2 billion in 2019.
- The United States accounted for US\$1.2 billion or 11 percent of Australia's total food related imports in 2019. Most of Australia's imports in these sectors are sourced from New Zealand.
- Although most Australians would say that they want to buy Australian-made 'whenever possible' or 'often,' this does not translate into behavioral change in-store, as evidenced by the meteoric rise of Aldi stores in the supermarket sector.
- Factors that matter most to Australian grocery buyers are high standards of food safety; location close to home; good value; convenient trading hours; and hygienically prepared food.
- International suppliers of branded products remain a vital part of the industry. Aside from lowering prices, supermarkets have broadened their product range to attract new customers. For example, products previously only sold by specialist retailers are now on the shelves in the major supermarkets. To achieve this, companies have resorted to importing the required merchandise from international suppliers and distributors themselves. Consequently, imports have increased across a range of food items over the past five years.



### Value of Overall Retail Food Sales

• The following table summarizes total food retail sales and growth for the past five years.

Total Turnover in Food and Liquor Ketalling (A5m)							
Description	2015	2016	2017	2018	2019		
<b>Total Food and Liquor</b>							
Retailing (A\$m)	143,111	147,195	151,764	157,395	163,951		
Supermarkets and							
<b>Grocery Stores Food</b>							
Retailing	99,356	102,317	105,226	109,147	113,493		
% of Total Food Retailing	69%	70%	69%	69%	69%		
Cafes, Restaurants &							
<b>Takeaway Food Retailing</b>	24,369	24,856	25,939	26,845	28,715		
% of Total Food Retailing	17%	17%	17%	17%	18%		
Liquor Retailing	10,803	11,327	11,775	12,139	12,334		
% of Total Food Retailing	8%	8%	8%	8%	8%		
Other Specialized Food							
Retailing <sup>2</sup>	8,583	8,695	8,824	9,264	9,409		
% of Total Food Retailing	6%	6%	6%	6%	6%		
		1 4 / 1.					

### Total Turnover in Food and Liquor Retailing (A\$m)

Source: ABS Cat. No. 8501.0; Retail Trade, Australia

### • Total turnover in US\$ is:

	Description	2015	2016	2017	2018	2019
Tot	al Food and Liquor					
Ret	ailing US\$m	106,830	109,427	116,729	119,337	115,744

## SECTION 4 – BEST PRODUCT PROSPECTS

- The **organic**, **healthy**, **and natural products** market in Australia continues to grow rapidly. Although Australia is a large producer of organic raw products, it does not have the manufacturing capacity to satisfy demand for processed organic products. Prospects are excellent for organic and natural ingredients as well as consumer-ready processed foods and beverages. Findings from a recent survey show that Australian consumers are adopting a back-to-basics mindset, focusing on simple ingredients and fewer artificial or processed foods. The top 10 ingredients being avoided by Australian consumers are: Antibiotics/hormones in animal products; MSG; artificial preservatives; artificial flavors; artificial sweeteners; foods with BPA packaging; artificial colors; sugar; GM foods; and sodium. These ingredients are being avoided primarily because of their perceived impact on health rather than actual medical conditions.
- The survey showed that Australians want to eat healthier but need help to make it happen. Almost 50 percent of consumers indicated that they wished there were more 'all natural' food products on shelves. They also indicated that they would be willing to pay more for foods and beverages that do not contain unhealthy ingredients.
- The types of products consumers want to see more of are all natural; no artificial colors; low sugar/sugar free; no artificial flavors; and low fat/fat free. U.S. exporters who can provide ingredients and preparation methods that improve the nutritional profile of products will be strongly positioned to succeed in this market.

## <u>SECTION 5 – KEY CONTACTS AND FURTHER INFORMATION</u>

### POST CONTACT

Office of Agricultural Affairs U.S. Embassy, Canberra, Australia E-Mail: AgCanberra@fas.usda.gov

### **IMPORT REGULATIONS**

- See the Department of Agriculture and Water Resources biological import conditions (BICON) database to identify whether your product is prohibited entry to Australia -<u>https://bicon.agriculture.gov.au/BiconWeb4.0/ImportConditions/Search/</u>
- Information on Food Law and Policy in Australia can be obtained from the <u>www.ausfoodnews.com.au</u> website.

### AUSTRALIA'S FOOD LABELING REGULATIONS

• The Foreign Agricultural Import Regulations and Standards (FAIRS) report from this office contains detailed information on the Food Standards Code and other food regulations. This report is updated each year and a copy is available on the FAS website.

## **TRADE SHOWS**

**Fine Food** is the largest food, beverage and equipment show in Australia and this region and presents U.S. exporters with the most efficient and cost-effective way to enter the Australian market. Australia is a very large country and internal transportation is expensive and time consuming. Fine Food offers an opportunity for U.S. exporters to access a 'one-stop-shop' for entry to the Australian market because many the major importers, distributors, etc., exhibit at the show and at times represent other companies. This presents an ideal opportunity for U.S. exhibitors to meet with many of the big players in this market in one place. The show is held every September alternating between Melbourne and Sydney.

Fine Food is endorsed by the U.S. Department of Agriculture. For information on participating in the U.S. Pavilion at Fine Food, please contact the Office of Agricultural Affairs listed above.

### **INDUSTRY INFORMATION**

Australian Food and Grocery Council Email: info@afgc.org.au Web: www.afgc.org.au

### Food and Beverage Importers Association

Email: <u>info@fbia.org.au</u> Web: <u>http://www.fbia.org.au</u>

### Attachments:

No Attachments