



Voluntary Report – Voluntary - Public Distribution Date: January 13,2020

Report Number: GM2020-0003

Report Name: Good Prospects for US Organic Exports in the EU

Country: Germany

Post: Berlin

Report Category: Agricultural Situation, Product Brief, Special Certification - Organic/Kosher/Halal

Prepared By: Leif Rehder/Roswitha Krautgartner and FAS Europe Specialists

Approved By: Emily Scott

Report Highlights:

The boom on the organic food market in the European Union (EU) continues. U.S. organic exports to the EU reached record levels in 2018 and there continues to be good prospects for U.S. organic products. USDA-endorsed EU trade shows – like BioFach, the world's largest organic trade fair – provide an excellent gateway for U.S. companies for establishing contact with business partners. This report provides an overview of the EU market, as well as policy and trade situation regarding U.S. organic exports.



General Information:

Disclaimer: This report presents the views of the authors and does not reflect the official views of the U.S. Department of Agriculture (USDA). The data are not official USDA data.

This report was a group effort of the following FAS analysts:

Ornella Bettini FAS Rome covering Italy Sophie Bolla USEU/FAS Brussels covering EU policy, Belgium and Luxembourg Mila Boshnakova FAS Sofia covering Bulgaria Monica Dobrescu FAS Bucharest covering Romania Dimosthenis Faniadis FAS/Rome covering Greece Golya Gellert FAS Budapest covering Hungary Martina Hlavackova FAS Prague covering Czech Republic and Slovakia Laurent Journo FAS Paris covering France Mira Kobuszynska FAS Warsaw covering Poland, Latvia, Estonia and Lithuania Roswitha Krautgartner FAS Vienna covering Austria and Slovenia Jennifer Lappin, USEU FAS Brussels covering EU policy Arantxa Medina FAS Madrid covering Spain and Portugal

Andreja Misir FAS Zagreb covering Croatia

Marcel Pinckaers FAS The Hague covering the Netherlands, Denmark, Sweden, and Finland.

Leif Erik Rehder FAS Berlin coordinating EU-28 organic report and covering Germany

Jennifer Wilson FAS London covering the U.K. and Ireland

Summary

On June 1, 2012, the US/European Union (EU) organic arrangement went into effect, meaning that organic food and agricultural products certified in the United States or EU could be labeled and sold as organic in either market, streamlining trade between the world's two largest organic markets. Still, all products traded under the partnership must be shipped with an organic import certificate.

In 2018, the EU market for organic products increased by 18 percent reaching \$45.4 billion. Germany and France are the largest organic markets in the EU, considerably larger than the third-largest market, the United Kingdom; together Germany and France represent over half of the EU-28 organic market. The growing demand for organics in the EU, combined with the US/EU organic arrangement creates trade opportunities for U.S. exporters. The EU offers market potential for U.S. organic sweet potatoes, fresh produce, dried fruit and nuts, specialty grains, and processed products. U.S. exporters will compete primarily on quality and price, but there are also good opportunities for innovative and premium products.

THIS REPORT CONTAINS ASSESSMENTS OF COMMODITY AND TRADE ISSUES MADE BY USDA STAFF AND NOT NECESSARILY STATEMENTS OF OFFICIAL U.S. GOVERNMENT POLICY

Without question, U.S. companies are profiting from the long-term growth of the EU organic market. Unfortunately, official trade data covers just a fraction of traded organic products as organic-specific Harmonized System (HS) codes are limited and exist for only specific commodities. Existing HS codes for organic products include mostly fresh products like milk, fruits, and vegetables, but not processed products or nuts, for example. Total tracked U.S. organic exports to the EU reached record levels of nearly \$20 million in 2018. However, the actual total of U.S. exports of organic products to the EU is likely much higher.

BioFach, the world's largest organic trade show, offers a unique opportunity for both new-to-market players as well as established companies to meet new contacts, gather trade leads, and learn about the global organic market. BioFach 2020 will be held in Nuremburg Germany, February 12-15, 2020. As an USDA-endorsed show, the Foreign Agricultural Service Office of Agricultural Affairs (OAA), Berlin will be present at the show and available to assist with any questions.

Content

Section I. The EU Organic Agricultural Market and Production

Section II. Exports of U.S. Organic Food

Section III. The EU-U.S. Organic Equivalence Cooperation Arrangement Section IV. New EU Organic Regulation could affect Trade Arrangement

Section V. Trade Opportunities for U.S. Exporters

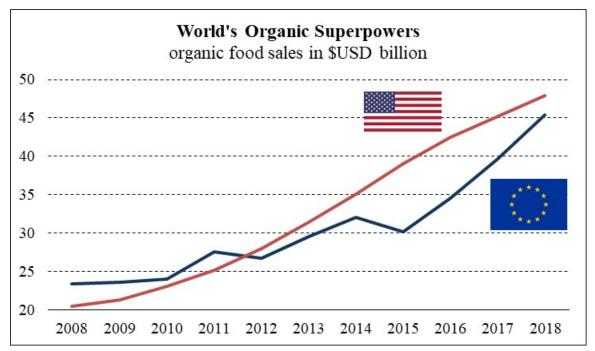
Section VI. Market Access

Section VII. Post Contact and Further Information
Annex Current list of organic export HS codes

Section I. The EU Organic Agricultural Market and Production

By Leif Erik Rehder

The United States and the European Union are the world's two largest organic markets. Both have shown dynamic growth rates the last couple of years with the United States overtaking the EU as the leading global organic food market in 2012. According to the Organic Trade Association, the United States hit record sales of \$47.9 billion in 2018. FAS offices in the EU-28 estimate that the EU market totaled \$45.4 billion in 2018, with a strong 18 percent increase as compared to the previous year. Again, the EU organic market showed stronger growth than the U.S. market. Over the past 10 years, the organic food market in the EU has nearly doubled.

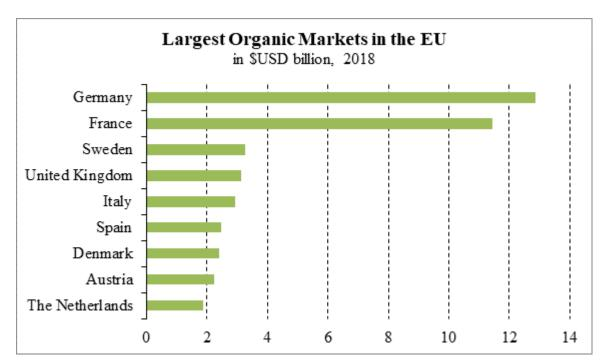


Source: Organic Trade Association (OTA), USDA/FAS Posts in EU-28, FiBL and Agricultural Market Information Company (AMI)

For more information on the U.S. organic market please check: http://www.ota.com/index.html.



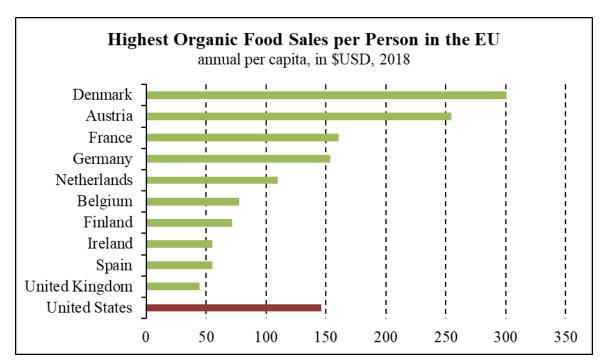
Most leading organic markets in the EU demonstrated growth in 2018. The only major market that stagnated was Italy. The largest market continued to be Germany and France, representing over half of the EU-28 organic market.



Source: USDA/FAS Posts in EU-28

An important driver behind the growing organic market in the EU is the predominance of large full-service supermarket chains. These chains have placed organic products on the shelves next to conventional products, resulting in a greater availability of organic products for a larger audience. Specialty organic stores also play an important role as they become more professional, operate in more shop space, and offer a wider assortment of organic products than regular full-service supermarkets. The distribution of organic products differs considerably between member states. In Denmark, Austria, and the UK, full-service supermarkets dominate the distribution of organic products. In Italy, the Netherlands, France, Belgium, and Germany the share of full-service supermarkets and organic specialty shops is more evenly divided.

The highest sales per person of organic food and drinks, \$100 or more per year, is accounted in Sweden, Denmark, Austria, France, and Germany in 2018. At the same time there are a dozen Member States, mainly in Eastern Europe, with sales of less than \$10 per person. Sales per capita in the United States has increased steadily reaching the numbers of France and Germany.

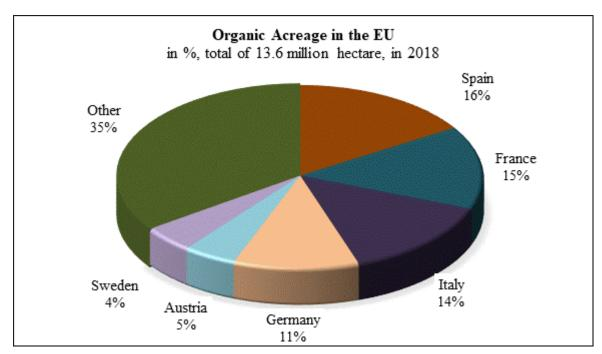


Source: USDA/FAS Posts in EU-28

Consumers of organic products in Europe can roughly be divided into two groups. The first group, the so-called 'regular buyers', is a rather small, committed group that has been buying organic products for decades. Although this group is small, they are responsible for almost half of the EU's organic sales. Regular buyers tend to buy at organic specialty shops or farmers' markets and price is not an important purchasing decision factor.

The second and much larger group represents a different demographic. Double-income households with no children, older consumers (aged 50-75), and new-trend seekers fall into this group. They buy organic products for various reasons, including healthy lifestyle, food safety concerns, animal welfare, sustainability, quality and perceived taste, as well as innovative packaging. This so-called 'light buyers' group buy organic products at full-service supermarkets and also in specialty shops. Due to its size and diversity, it is this group that the organic industry will focus on to generate further growth in the near future.

The growing demand for organic products has led to an increase in organic production. The organic agricultural land in the EU-28 has more than doubled in the past decade. The largest areas are in Spain, Italy, France, and Germany and together account for over half of the EU-28 organic area. Latest estimates from FAS offices in the region show that in 2018, nearly 14 million hectares or 34 million acres were under organic agricultural management.



Source: USDA/FAS Posts in EU-28

About forty-five percent of the organic land in the EU is used for permanent organic grassland, with Spain, Germany, and the UK comprising the largest areas. Another forty percent of the organic area is used for arable crops. The largest arable crop groups are green fodder and cereal production with the largest areas found in Italy, Spain and France. Finally over ten percent is being used to grow permanent crops, of which two-third is in Spain, Italy, and France. Most of this land is used for the production of olives, grapes and nuts. The part of agricultural land farmed organically differs widely between EU Member States. The highest share of crop area dedicated to organic farming was registered in Austria, followed by Estonia, Sweden, Latvia, Italy, and Finland.

Section II. Exports of U.S. Organic Food

By Roswitha Krautgartner

In 2018, global U.S. organic food exports were officially valued at \$620.4 million. Canada and Mexico are still by far the largest markets followed by Japan, South Korea, Taiwan, and the European Union. Please note, that tracking of organic food exports has only started in 2011, and the introduced "Harmonized System" (HS)¹ codes of organic products cover only a fraction of the total organic trade (in the following text referred to as "selected U.S. organic exports"), mostly organic fresh products like milk, fruits, and vegetables, but not many processed products or organic nuts. Actual U.S. exports of organic products globally are estimated to be much higher than the HS code data presents.

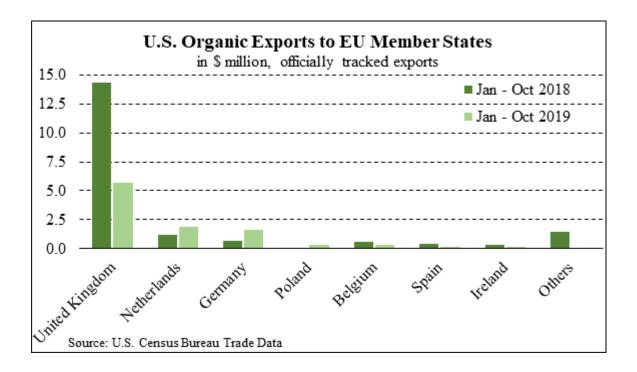
_

¹The Harmonized Commodity Description and Coding System, also known as the Harmonized System (HS) is a standardized international system to classify traded products.

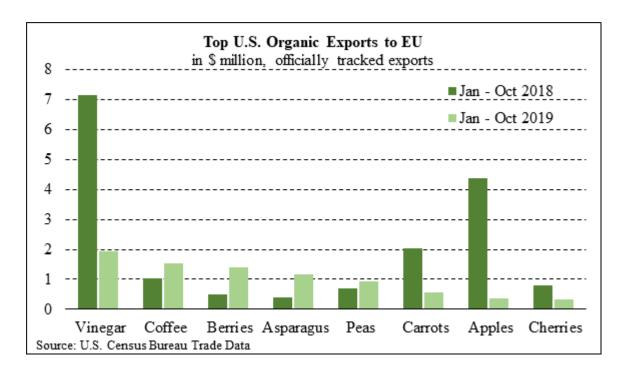
The source of following trade data is the <u>U.S. Census Bureau Trade Data</u> retrieved from USDA's <u>Global Agricultural Trade System Online</u> (GATS). Please see the Annex for further information on organic products' HS tariff codes.

Selected U.S. Organic Exports to EU in 2019 will not reach record levels of 2018

Selected U.S. organic exports to the EU reached a record high of \$19.8 million in 2018. This can be explained by low EU domestic supply of and therefore much higher demand for organic apples and the newly introduced HS code for organic vinegar which represented the highest export value in that year. In 2019, estimates for selected U.S. organic exports are lower than the year before due to high EU domestic apples' supply and better supply of feedstocks for vinegar. Total 2019 exports forecast is about the value of 2017.



In the first ten months of 2019 (latest available statistics), top selected U.S. organic products exported to the EU were organic vinegar, coffee, berries, asparagus, pears, and carrots. Organic coffee, berries, asparagus, and pears showed an increase of export value compared to 2018, whereas vinegar, apples, and cherries declined due to good domestic supply in the EU. Highest growth rates in 2019 could be found in the categories organic asparagus and berries. The U.S. top export products change every year, signifying the fluctuation of the price and supply situation in the United States as well as a fluctuating demand in EU. In general, this is also more characteristic for the fresh food market than for processed food. Good opportunities exist especially for fresh produce during the European winter, when there is only limited and expensive production in green houses.



United Kingdom remains most important importer

The most important EU importer of U.S. organic fresh produce is the United Kingdom (UK). By October of 2019, more than 55 percent (by value) of all U.S. selected organic exports destined for the EU went to the UK. This picture may change significantly after the Brexit. Other important EU import countries for U.S. selected products are the Netherlands, Germany, Poland, and Belgium. These countries together accounted for almost 96 percent of U.S. organic imports during January through October 2019. Major EU importers act as distributors and transship organic products to other EU Member States. As with many other agricultural issues, the question of Brexit's impact on this trade and transshipment is far from clear, especially since the United Kingdom is currently the biggest importer. According to the current state, the UK is due to leave the European Union on 31 January 2020.

Section III. The EU-U.S. Organic Equivalence Cooperation Arrangement by Leif Erik Rehder

The United States has an organic equivalence arrangement with the EU. This means that as long as the terms of the arrangement are met, organic operations certified to the USDA organic or EU organic standards may be labeled and sold as organic in both markets. Since 2012, this partnership has streamlined trade between the two largest organic producers in the world. It provides organic farmers and businesses access to an \$93 billion growing combined market.

All organic products traded under the partnership must be shipped with an organic import certificate. This document lists the production location, identifies the organization that certified the product organic, verifies that prohibited substances and methods were not used, certifies that the terms of the partnership

were met, and allows traded products to be tracked.

Both parties are committed to ensuring that all traded organic products meet the terms of the partnership, retaining their organic integrity from farm to market. The European Commission's Directorate General for Agriculture and Rural Development and the USDA National Organic Program—which oversees all U.S. organic products—both have key oversight roles. This arrangement only covers products exported from and certified in the United States or the EU.

Please use the following link for more information on the arrangement including requirements, certifying agents and the import certificate: https://www.ams.usda.gov/services/organic-certification/international-trade/european-union

Section IV. New EU Organic Regulation could affect the U.S.-EU Organic Equivalence Arrangement By Sophie Bolla

On May, 30, 2018 a new EU Regulation for the organic sector was published in the EU Official Journal. It will apply from January 1, 2021. The main modifications of the current EU organic legislation are:

- organic trade will ultimately be regulated by trade agreements;
- auditing controls on EU organic operators would be partially risk-based and, for most cases, would be reduced to every other year;
- EU MS exemptions/derogations from the EU-wide regulations will be slowly phased out;
- demarcated beds for EU organic production will be allowed only for Northern MS and for a limited time
- an enlarged scope of products covered; these include: organic salt, cork, beeswax, maté, vine leaves, and palm hearts and there are additional production rules for some animal products.

The new Commission is in the process of adopting delegated and implementing regulations to define some technical aspects of the new regulation.

The biggest impact for the United States organic sector is that the EU requires trade agreements in place of the current framework, equivalence arrangements. With these EU regulatory changes, the U.S.-EU equivalence arrangement would expire by January, 1, 2026, five years after the entry into force of the new regulation. Despite the fact, that U.S.-EU arrangement is already quite harmonized, the future organic trade agreement between U.S. and the EU has to go through the legislative process foreseen for trade agreements. This involves the Council and European Parliament from the EU and Congress from the U.S. side.

Section V. Trade Opportunities for U.S. exporters on the EU organic market By Leif Erik Rehder

The growing market for organic products in the EU combined with the U.S.-EU arrangement has created more trade opportunities for U.S. exporters. Generally speaking, U.S. commodities and ingredients will compete mostly on price and quality, however, finding niches for innovative and premium packaged products is also possible. There is a strong preference for local and regional foods over the imported. So, U.S. exports that may be most successful for those commodities where there is no local/regional alternative. There are opportunities for U.S. exporters in the following market:

- The market for **sweet potatoes** is growing. EU demand for potato varieties is high. The United States is the best year round supplier of sweet potatoes at competitive prices.
- In especially the UK and Netherlands, there is a market for **fresh vegetables** like carrots, onions, broccoli, and lettuce.
- Processed vegetables are in demand in the Nordic region due to limited local availability.
- **Pulses**, especially beans and lentils, are increasingly becoming popular in north-western Europe because of a growing demand for healthy food products. Local supply is not meeting the demand.
- Especially in those countries with no local availability, there is demand for a great variety of fresh
 fruit from the United States. There is seasonal (October through March) demand for apples and
 pears in north-western and mid-Europe. Demand in the same region is also strong for U.S. citrus
 (grapefruit and tangelos). There is year round growing demand for fresh, dried, sweetened
 cranberries. There is also growing demand for other fruits such as grapes, strawberries, and
 cherries.
- Driven by the healthy snack and bakery industry there is a strong growing demand for **tree nuts** from the United States, especially for hazelnuts, almonds, walnuts, and pistachios.
- Growing consumer awareness and therefore demand for specialty grains is also increasing. Interest from the baking industry adds to this demand. Additionally, there is high interest from the baking industry.

Demand for U.S. **organic processed products** is especially high in the UK, Germany, and the Nordic region. Consumers are more increasingly looking for healthy snacks (cereal/nut bars), organic confectionary products, maple sugar and syrup and organic beverages.

Single Country Reports

There are country reports on the organic market in EU Member States. They can be downloaded from the FAS website and contain country specific market information:

- Austria
- Bulgaria
- <u>Croatia</u>
- Czech Republic
- Germany
- Poland

- Romania
- Sweden
- The Netherlands
- <u>Turkey</u>

VI. Market Development

by Leif Erik Rehder

The Organic Trade Association (OTA) has a wealth of information and experience in helping U.S. companies in their endeavors expanding business overseas. Information about OTA and how they can help the U.S. organic industry can be found on http://www.ota.com/index.html.

In addition to OTA, there are various other cooperators that can be of assistance in promoting your organic commodities in the EU. An overview of U.S. commodity cooperators can be found at https://apps.fas.usda.gov/pcd/PartnersSearch.aspx. Be aware however that not all U.S. cooperators have programs for the EU.

Trade shows are excellent venues for U.S. exporters to make contact with potential business partners, to conduct product introductions and to gauge buyers' interest. BioFach is the largest international trade show for specifically organic products in the world. BioFach is USDA-endorsed. More information about BioFach can be found at https://www.biofach.de/en.

Fruit Logistica is a regional (European) trade show that also attracts buyers of organic fresh produce, nuts, and dried fruits. This show is also USDA-endorsed and has an excellent U.S. pavilion. U.S. exporters of organic food ingredients should consider exhibiting or visiting the Health Ingredients, Food Ingredients or Vitafoods trade show. These shows attract many in the food processing industry. (www.fruitlogistica.com/)

There are also numerous regional organic shows throughout Europe. For example, Bio Beurs is the leading organic event in the Netherlands where mostly Dutch suppliers exhibit their latest food products and technologies. If you are interested in one of the regional shows, please contact the responsible FAS office for more information. (www.fas-europe.org/countries/)

Finally, trade shows like ANUGA or SIAL attract mainly buyers of specialty and retail-ready products and are therefore best suited for exporters of U.S. organic processed products like confectionary products, snacks, and baby food. More detailed information about the 2019 USDA-endorsed shows in Europe can be found at www.fas-europe.org

VII. Post Contact and Further Information

Internet home pages of potential interest to U.S. food and beverage exporters are listed below:

FAS/Washington www.fas.usda.gov
USDA/FAS/Europe www.fas.europe.org

U.S. Mission to the European Union www.fas.usda.gov/posthome/useu/usda.html

If you have questions or comments regarding this report, please contact the U.S. Agricultural Affairs Office in Berlin at the following address:

Foreign Agricultural Service
U.S. Department of Agriculture
Embassy of United States of America
Clayallee 170
14191 Berlin

Germany Tel: (49) (30) 8305 - 1150

Email: AgBerlin@state.gov

Home Page: www.fas-europe.org

Annex

The first selected organic HS codes were introduced in 2011 and have failed to keep up with the ever-expanding list of organic products available on the global market. Thus, there is a gap between actual trade and the data associated with HS organic codes. Less than four dozen organic products have their own classification coding; everything else is not categorized as organic in this system. Over the years, the list of organic product groups tracked in the HS system has been expanded. In 2019, no new organic HS codes have been introduced. However, the HS system provides a useful tool for tracking covered products and to see the export dynamics for those specific products.

Commodity Code	Aggregate Name	Start Date
701900070	Organic Potatoes Fr/Ch Xsd Oth	1/1/2011
702000015	Organic Cherry Tomato Fr/Ch	1/1/2011
702000025	Organic Roma Plum Tomato Fr/Ch	1/1/2011
702000035	Organic Tomato Other Fr/Ch	1/1/2011
703100010	Organic Onion Sets Fr/Ch	1/1/2011

704100010	Organic Cauliflower Fr/Ch	1/1/2011
704904025	Organic Broccoli Fr/Ch	1/1/2011
705110010	Organic Head Lettuce Fr/Ch	1/1/2011
709400010	Organic Celery Fr/Ch	1/1/2011
709600010	Organic Peppers Fr/Ch	1/1/2011
709700010	Organic Spinach Fr/Ch	1/1/2011
805100045	Organic Oranges Fr/Dr	1/1/2011
805502010	Organic Lemons Fr/Dr	1/1/2011
806100010	Organic Grapes Fresh	1/1/2011
808100010	Organic Apples Fresh	1/1/2011
810100010	Organic Strawberries Fresh	1/1/2011
810400026	Organic Cult Blueberries Fresh	1/1/2011
901210010	Organic Coffee Roast Not Decaf	1/1/2011
2103204010	Organic Tomato Sauce Ex Ketchp	1/1/2011
704902010	Organic Cabbage Fr/Ch	1/1/2012
707000010	Organic Cucumbers Fr/Ch	1/1/2012
805400010	Organic Grapefruit Fresh	1/1/2012
808300010	Organic Pears Fresh	1/1/2012
809290010	Organic Cherries Fresh	1/1/2012
705190020	Organic Lettuce Not Head Fr/Ch	1/1/2015
705190030	Organic Lettuce Not Head Fr/Ch	1/1/2015
705190040	Organic Lettuce Not Head Fr/Ch	1/1/2015
706103020	Organic Carrots Fr/Ch	1/1/2015
706103030	Organic Carrots Fr/Ch	1/1/2015

706903100	Organic Beet Fr/Ch	1/1/2015
708101000	Organic Peas Fr/Ch	1/1/2015
709202000	Organic Asparagus Fr/Ch	1/1/2015
805505010	Organic Limes Fr/Dr	1/1/2015
807111000	Organic Watermelon Fresh	1/1/2015
809301000	Organic Peach/Nectarin Fresh	1/1/2015
810202000	Organic Berries Fresh	1/1/2015
401201000	Organic Milk	7/1/2016
2005100010	Organic Vegetables Prep/NT FZ	7/1/2017
2007100010	Organic Fruit Prep	7/1/2017
2209000010	Organic Vinegar and Substitutes	1/1/2018

Source Notes: United States' export and import statistics on the above mentioned organic products can be obtained through the USDA's Global Agricultural Trade System Online (GATS): http://www.fas.usda.gov/gats/default.aspx by running a standard query and selecting "Organics-Selected" under "Product Groups".

Attachments:

No Attachments.