



Required Report: Required - Public Distribution

Date: April 06, 2021 **Report Number:** RP2021-0012

Report Name: Food Processing Ingredients

Country: Philippines

Post: Manila

Report Category: Food Processing Ingredients

Prepared By:

Approved By: Morgan Haas

Report Highlights:

Following two years of contraction, the Philippine food manufacturing sector is expected to expand 1 percent in 2021. Household consumption expenditures of food and non-alcoholic beverages remain relatively strong, up 5.3 percent year-over-year in the fourth quarter of 2020. Philippine food manufacturing continues to offer excellent opportunities for a number of U.S. products, including but not limited to dairy, milling wheat, and raw materials for processed meat products.

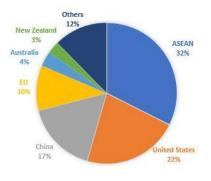
Market Fact Sheet: Philippines

Market Outlook

The Philippines is an emerging market with a young, growing working-age population. GDP is expected to grow 5.5 percent in 2021.

Agricultural Exports to the Philippines

The Philippines is the ninth largest export market of U.S. agricultural products. The United States remains the largest singlecountry supplier of agricultural products with a



22 percent market share. U.S. agricultural exports remained resilient in 2020, reaching a record \$3.2 billion.

Food Processing Sector

Following a second year of contraction in 2020, the food manufacturing sector is expected to remain relatively stagnant with upside potential in 2021, growing 0-3 percent. Around 90 percent of food production is consumed domestically.

Retail Food Sector

Retail was positively affected by COVID-19 and expected to further increase 10 percent in 2021 over 2020 levels. Convenience stores, supermarkets, and hypermarkets made headway during COVID with online shopping. An increase in purchasing power boosted warehouse clubs and awareness of imported products and have at times faced shortages due to COVID-related supply and demand shocks.

Food Service Sector

COVID-19 related measures greatly hurt the foodservice sector, which declined -34 percent in 2020, and there is no current prospect of recovery in 2021. Food service providers that still remain in operation have generally shifted to online delivery platforms and curbside pickups.

Philippines: Quick Facts CY 2020		
Demographics 110 million population (July 2021 est.) 1.49% population annual growth (July 2021 est.) 52% under 24 years old & median age of 24 years old 47% urbanization rate 13% resides in Metro Manila (capital city) 76% speaks English & 98% literacy rate		
	P per capita: \$3,330 P PPP: \$1,025 billion	
Agricultural & Related Trade Exports to PH: \$12.9 billion PH	Exports: \$6.8 billion	
Consumer-Oriented Agricultural Pr- Pork- Beverage- Beef- Confection- Poultry- Fruits &- Dairy- Food pre	es onary vegetables	
<u>Top Quick Service Restaurants</u> : Jol Inasal, Chowking, Shakey's, KFC a		
<u>Top Supermarkets</u> : SM, Robinson's Metro, Gaisano, and Landmark	s, Puregold Price Club,	
Top Convenience Stores: 7-Eleven, Alfamart, and All Day	Mercury Drug, Ministop,	
Top Warehouse Clubs: S&R and Landers		
Sources: <u>Euromonitor</u> , <u>Global Agricultural Trade System</u> , <u>International Monetary Fund</u> , <u>The World Factbook</u> , <u>Trade</u> <u>Data Monitor</u> , <u>The Economist</u> , <u>World Bank</u> <u>Philippine Statistics Office</u> , <u>Department of Trade and</u> <u>Industry</u> , FAS Manila research		
Strengths	Weaknesses	
Strong preference for U.S. ingredients. Continued patronization due to perceived higher standard and quality	High cost of shipping freight compared to Asian countries	
Opportunities	Challenges	
A strong growing economy and a young and growing working-age population ensures an increase in purchasing power from on-line shopping and food delivery applications	Effects of COVID 19 in the economy and government regulations impose restrictions on transportation and logistical concerns	
<u>Contact</u> : FAS/Manila < <u>agmanila@usda.gov</u> >		

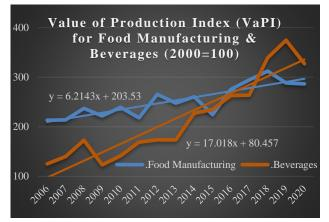
I. MARKET SUMMARY

According to industry sources, the outlook for 2021 food manufacturing performance remains

relatively stagnant at 0-3 percent growth, which while below the long-term 6 percent average would be an improvement over the previous two down years.

Following supply disruptions in March-April 2020 and designation as an essential industry, capacity utilization rates continue to fall. Value of production in January 2021 dropped 18 percent year-over-year.

Meanwhile, the sector remains buoyed by household consumption expenditures of food and non-alcoholic beverages, which were up 5.3 percent in fourth-quarter 2020 over 2019¹.

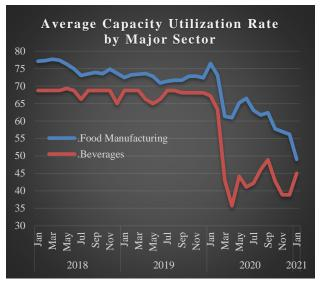


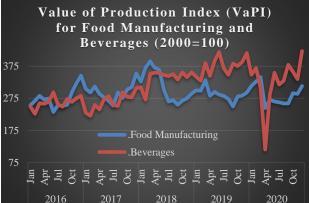
Source: Philippine Statistics Authority

Advantages and Challenges of U.S. Supplier in the Philippines:

Advantages	Challenges
Philippine food manufacturers have	Competition from alternative suppliers to the
demonstrated a willingness to pay a premium	Philippines with preferential market access
for U.S. raw materials and ingredients.	agreements.
Higher patronization to warehouse clubs has	Competition from more efficient regional
increased familiarity with imported products,	manufacturers for U.S. supplies.
including ingredients, often sold in	
bulk/family size.	

¹ National Accounts of the Philippines, Philippine Statistics Authority. <u>https://psa.gov.ph/national-accounts/sector/Household%20Final%20Consumption</u>





II. ROAD MAP FOR MARKET ENTRY

Entry Strategy

Trade events, all of which remain virtual, still present good platforms to meet Philippine food manufacturers.

Date	Event
June 16-19, 20201	Manila Food and Beverages Expo
August 4-7, 2021	World Food Expo Autumn

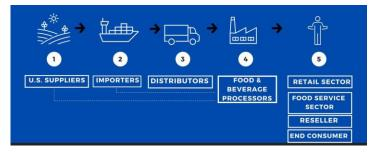
Import Procedure

For information on the import procedure, please consult the following reports:

- <u>Philippines: FAIRS Annual Country Report</u>
- Exporter Guide

Distribution Channels

As an archipelago the Philippines has several ports, though chief among them are Manila for the island of Luzon in the north, Cebu for the Visayas in the center, and Davao for Mindanao in the south.



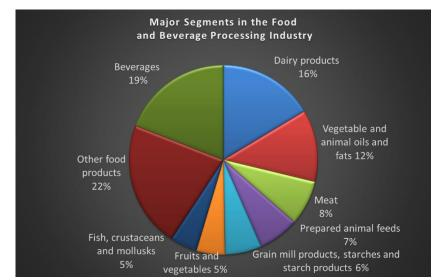
Special Economic Zones

The Philippine Economic Zone Authority (PEZA) provides incentives, including duty-free entry, for agricultural raw materials and ingredients used for the manufacture of products primarily destined for re-export. For detailed information on the Philippine special economic zones, access the <u>PEZA website</u>.

Market Structure

Dairy is the Philippines' leading food manufacturing sector, and given the Philippines is an insignificant producer, this has presented strong opportunities for a variety of imported dairy ingredients, particularly as incomes have risen.

Declining *animal feed* production reflects the Philippines ongoing battle



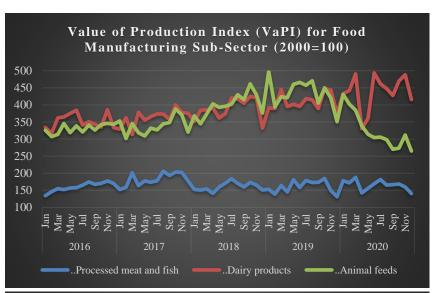
with African Swine Fever, which has greatly reduced swine inventories and local pork production. It has also directly impacted opportunities within the *processed meat* industry, which has grown increasingly reliant on imported raw materials, including mechanically-deboned meat.

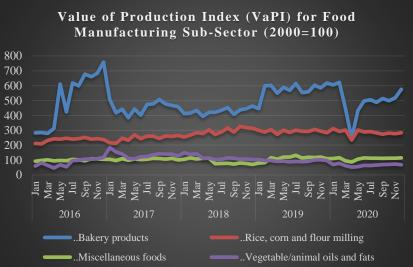
The Philippines has adopted a wheat-based food culture as shown by the relative growth of the *bakery* industry in recent decades. Wheat-based products, such as noodles, also represent a near majority of *miscellaneous foods*. As such, the majority of the local *milling* industry is built for wheat (as opposed to rice) and has demonstrated strong preference for U.S. quality.

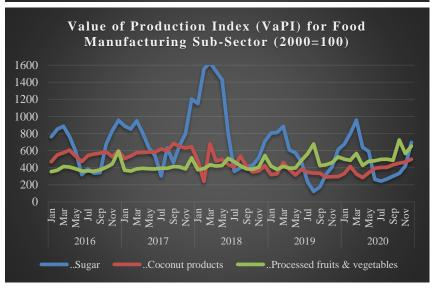
Processed fruits and vegetables generally reflect the processing of local produce and has presented only niche opportunities for imported raw materials todate.

Local production of coconut oil and high competition of *vegetable oils* within the region have present little opportunity for the United States.

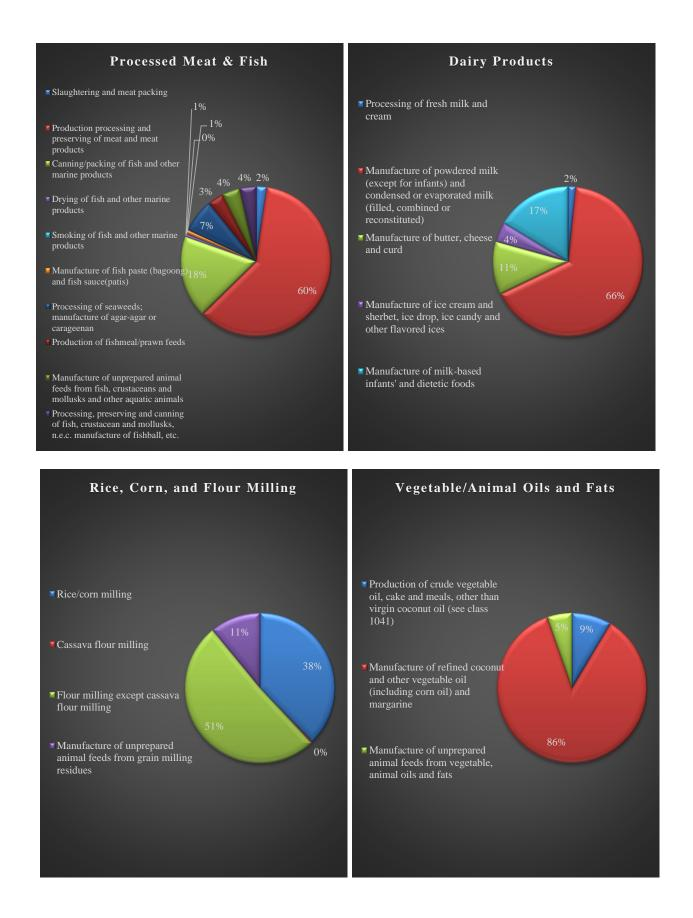
A break-down of the key sub-sectors follows below.

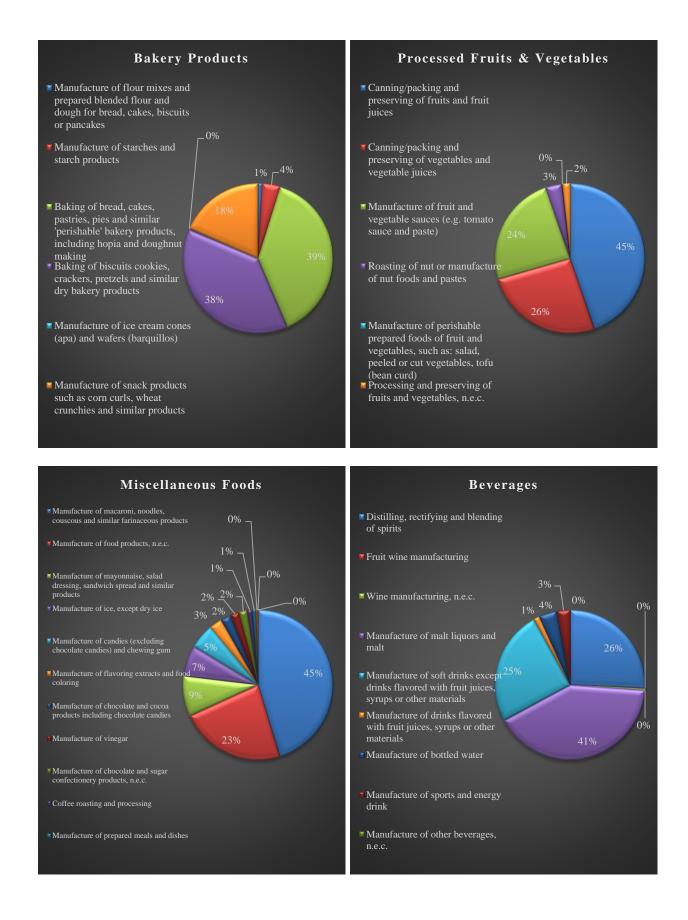






5





Leading Philippine Food Manufacturers

- <u>San Miguel Food and Beverage Inc</u> (meat, dairy, coffee, margarine)
- <u>Nestle Philippines Inc</u> (dairy, nonalcoholic beverages)
- <u>Universal Robina Corp</u>. (snack products, noodles, beverages, and coffee and cream)
- <u>Coca-Cola Beverages Philippines</u>, <u>Inc</u>. (non-alcoholic beverages)
- <u>Monde Nissin Corporation</u> (snack products, and noodles)
- <u>Pepsi-Cola Products Philippines, Inc</u>. (non-alcoholic beverages)
- <u>Century Pacific Food, Inc</u>. (meat and fish, dairy, other processed foods)
- <u>Pilmico Foods Corporation</u> (flour)
- <u>Alaska Milk Corporation</u> (dairy)
- <u>Foodsphere, Inc</u>. (meat and fish)
- <u>Modelez Philippines, Inc.</u> (dairy)
- <u>Cargill Oil Mills Philippines, Inc.</u> (oils and fats)
- Zenith Foods Corporation (food products)
- <u>Philippine Foremost Milling</u> <u>Corporation</u> (flour)

- <u>Unilever RFM Ice Cream, Inc.</u> (dairy)
- <u>RFM Corp.</u> (ice cream, beverages, and pasta)
- <u>Mead Johnson Nutrition, Inc.</u> (powdered milk)
- <u>New Zealand Creamery, Inc.</u> (dairy)
- <u>General Milling Corp.</u> (flour and bakery products)
- Mega Fishing Corp. (fish)
- Gardenia Bakeries, Inc. (breads)
- <u>Monde M.Y. San Corp.</u> (crackers and biscuits)
- <u>Red Ribbon Bakeshop, Inc.</u> (cakes and pastries)
- <u>Goldilocks Bakeshop, Inc.</u> (cakes and pastries)
- <u>Liwayway Marketing Corp.</u> (snack products)
- <u>Frabelle Corp</u> (meat products)
- <u>Ram Food Products</u> (pasta, noodles, peas, garbanzos, canned fruits)
- <u>Oleo-Fats, Inc.</u> (oil and fats)

Trends

- Local food manufacturers have started online selling direct to consumers, through volumes remain limited.
- Rise of resellers, small and medium enterprises, including some featuring food ingredients
- Stay-at-home orders continue to keep many workers and children at home, which (1) has fueled demand for pantry items, including baked goods and mixes, canned goods, cooking oils, milk, and snack foods as well as products, larger package sizes, and products with extended shelf-life (e.g., dehydrated and frozen products) as well as (2) allowed consumers to redirect their discretionary spending on purchasing premium products.
- Increased interest in larger or commercial packages being sold to end-consumers
- Local manufacturers are investing in plant-based meat alternatives for snacks and meals as well as those advertising health properties

III. COMPETITION

Competition remains particularly fierce with ASEAN, China, Australia, and New Zealand as each benefit from preferential market access and favorable proximity to the Philippines. Europe competes for select products but faces similar constraints as the United States.

For trade data: (USDA) Global Agricultural Trade System Philippine Statistics Authority UN Comtrade | International Trade Statistics Database

IV. BEST PRODUCT PROSPECTS CATEGORIES

Products Present in the Market which have Good Sales Potential

- Milling wheat
- Dairy
- Meat & poultry

- Pulses
- Bases & seasoning
- Processed fruits & vegetables

Products Not Present in the Market but which have Good Sales Potential

• Ingredients for plant-based food manufacturers

Products Not Present Because They Face Significant Barriers

• Rice (tariffs)

• Corn (tariffs)

VI. KEY CONTACTS AND FURTHER INFORMATION

- USDA Manila
- <u>Philippine Food Processors and</u> <u>Exporters</u>
- <u>Philippine Association of Food</u> <u>Technologists, Inc</u>

- <u>Philippine Federation of Baker's</u> Association
- <u>Philippine Chamber of Food</u> <u>Manufacturers Inc</u>
- Federation of Philippine Industries

Attachments:

No Attachments

